

Home Innovation RESEARCH LABSTM

> Cost and Stringency Comparison of 2012 National Green Building Standard<sup>™</sup> ICC 700-2012, LEED-H 2008, and LEED v4 for Homes Design and Construction

Prepared for National Association of Home Builders Prepared by Home Innovation Research Labs

March 2014

400 Prince George's Blvd. | Upper Marlboro, MD 20774 P: 301.249.4000 | F: 301.430.6180 | HomeInnovation.com

# Contents

Disclaimeriv
Acknowledgement iv
Executive Summaryv
Background1
Introduction1
House Design Selected for the Study1
Geographical Location of the Design Selected for the Study2
Builder Demographics2
Comparison Methodology – Least Incremental Cost
Estimate the Added Cost for each NGBS Practice3
Selection of Universal Practices5
Performance Approach to Energy Efficiency5
Rate to the NGBS Initially Then Apply Practices to LEED Ratings5
Confidence Level & Caveats5
Rating Systems
Threshold Points for Rating Systems6
Results: Selected Practices9
Results: Costs of Rating Systems9
Minimum Cost of Certification9
Incremental Cost to Construct – 2009 IECC Compliant11
Costs by Area of Environmental Impact13
Illustration of Minimum Energy Efficiency Requirements15
Incremental Cost to Construct – 2012 IECC Compliant16
About the 2012 IECC
Costs by Area of Environmental Impact19
Results: Program Stringency Comparison22
Prerequisites
Home Size Adjustment
The Rigor of Increasing Minimum Point Thresholds for All Environmental Impact Areas at Higher Rating Levels
Conclusion25

# Appendices

APPENDIX A1: NGBS Rating, Zone 3	27
APPENDIX A2: NGBS Rating, Zone 5	28
APPENDIX A3: NGBS Rating, Zone 6	29
APPENDIX B1A-F: LEED-H 2008 Ratings for 2009 IECC and 2012 IECC Compliance	
APPENDIX B2A-F: LEED-H v4 Ratings for 2009 IECC Compliance	31
APPENDIX B2G-L: LEED-H v4 Ratings for 2012 IECC Compliance	32
APPENDIX C: Location Adjustment Factors	
APPENDIX D: House Specifications	34
APPENDIX E: Cost of ENERGY STAR version 2 for a 2009 IECC Compliant House	35
APPENDIX F: Cost of ENERGY STAR version 3 for a 2009 IECC Compliant House	36
APPENDIX G: Mandatory/Prerequisites	
APPENDIX H: References	40

#### Tables

Table 1. Climate Zones and Metro Areas Covered in the Study	2
Table 2. Point Thresholds in the National Green Building Standard, ICC 700-2012	6
Table 3. LEED-H 2008 Point Thresholds	7
Table 4. LEED v4 HD&C Minimum Point Thresholds	8
Table 5. Percentage of Energy Efficiency Improvement (over 2009 IECC) at Each System Rating Level	8
Table 6. Administrative & Certification Cost for Bronze/Certified Rating – Climate Zone 5, 2009 IECC	10
Table 7. Mandatory Practices for Bronze/Certified Rating – Climate Zone 5, 2009 IECC	10
Table 8. Compliance Costs for Bronze/Certified Rating – Climate Zone 5, 2009 IECC	11
Table 9. Cost of Rating System Compliance at Levels, 2009 IECC Compliant	13
Table 10. Estimated Additional Cost of 2012 IECC Compliance over the 2009 IECC	17
Table 11. Cost of Rating System Compliance at Levels, 2012 IECC Compliant	17
Table 12. Percentage of Energy Efficiency Improvement (over 2009 IECC) at Each System Rating Level for a 2012	<u>)</u>
IECC Compliant House	18
Table 13. Example of House Size Adjustment Tabulations	22

## Figures

Figure 1. Typical Climate Zone 3 Design1
Figure 2. Typical Climate Zone 5 Design1
Figure 3. Typical Climate Zone 6 Design1
Figure 4. Process for Practice Selection
Figure 5. Cost of Rating System Compliance – Dallas, TX, Climate Zone 3, 2009 IECC Compliant11
Figure 6. Cost of Rating System Compliance – Denver, CO, Climate Zone 5, 2009 IECC Compliant12
Figure 7. Cost of Programs – Minneapolis, MN, Climate Zone 6, 2009 IECC Compliant
Figure 8. Compliance Cost by Environmental Impact Area, Climate Zone 2, Silver Rating, 2009 IECC Compliant13
Figure 9. Compliance Cost by Environmental Impact Area, Climate Zone 5, Silver Rating, 2009 IECC Compliant14
Figure 10. Compliance Cost by Environmental Impact Area, Climate Zone 6, Silver Rating, 2009 IECC Compliant14
Figure 11. Simulated Energy Efficiency at Rated Level for Each System15
Figure 12. Simulated Energy Efficiency at Rated Level for Each System16
Figure 13. Simulated Energy Efficiency at Rated Level for Each System16
Figure 14. Cost of Rating System Compliance – Dallas, TX, Climate Zone 3, 2012 IECC Compliant
Figure 15. Cost of Rating System Compliance – Denver CO, Climate Zone 5, 2012 IECC Compliant
Figure 16. Cost of Rating System Compliance – Minneapolis MN, Climate Zone 6, 2012 IECC Compliant
Figure 17. Compliance Cost by Environmental Impact Area, Climate Zone 3, Silver Rating, 2012 IECC Compliant20
Figure 18. Compliance Cost by Environmental Impact Area, Climate Zone 5, Silver Rating, 2012 IECC Compliant20
Figure 10, Compliance Cost by Environmental Impact Area, Climate Zone C. Silver Dating, 2012 IECC Compliant 21
Figure 19. Compliance Cost by Environmental Impact Area, Climate Zone 6, Silver Rating, 2012 IECC Compliant21

### **Disclaimer**

Neither Home Innovation Research Labs, Inc., nor any person acting on its behalf, makes any warranty, expressed or implied, with respect to the use of any information, apparatus, method, or process disclosed in this publication or that such use may not infringe privately owned rights, or assumes any liabilities with respect to the use of, or for damages resulting from the use of, any information, apparatus, method, or process disclosed in this publication, or is responsible for statements made or opinions expressed by individual authors.

## Acknowledgement

This analysis includes considerable input from the green building professionals at *US-Eco Logic and TexEnergy Solutions*, independent employee-owned companies made up of whole house building science, energy, environmental, comfort, and indoor air quality professionals accredited as NGBS verifiers and LEED-H raters. US-Eco Logic Managing Director James Bauer, Jr., and TexEnergy Solution's Single-family Project Managers, Eric Johnson and Josh Newman, provided invaluable expertise in development of the LEED-H and LEED v4 for Home Design & Construction (LEED v4 HD&C) ratings. The team reviewed the NGBS ratings, developed the LEED ratings and participated in cost development and practice optimization throughout the analysis.

The US Green Building Council honored Steve Saunders for leadership to advance LEED in the residential space. "Saunders' employee-owned companies — TexEnergy Solutions, Tempo Mechanical Services, and US-Eco Logic, Inc. — have registered 18,710 LEED homes/multifamily properties, just over 20 percent of all LEED for Homes registrations worldwide."<sup>1</sup>

Home Innovation Research Labs, the leading certification entity for the National Green Building Standard, recognized Steve Saunders as a 2013 NGBS Green Partner of Excellence for his work in program advocacy.<sup>2</sup>

Home Innovation Research Labs staff is grateful for the opportunity to collaborate with this team of professionals with firsthand experience in green building and rating systems in the Dallas, TX market.

<sup>&</sup>lt;sup>1</sup> McIver, Terry in Contracting Business, 2012. "Texas Energy Solutions' Steve Saunders Honored by USGBC for Leadership in Green Homes"

<sup>&</sup>lt;sup>2</sup> www.homeinnovation.com/NGBSGreenPartnersOfExcellence2013

# **Executive Summary**

The *ICC 700 National Green Building Standard® (NGBS®)* and *Leadership in Energy and Environmental Design® (LEED®)* are the leading national residential green building protocols in the United States. Both target essentially identical areas of sustainability aimed at preserving natural resources, conserving energy and water, and promoting better indoor air quality and a healthier environment.

This report presents findings from an analysis and comparison of NGBS and LEED and estimates the additional costs for a typical, code-compliant single family house to be certified at each program's various levels. Additionally, the report compares the minimum improvement in energy efficiency that can be expected at each certification level.

NGBS and LEED are similarly structured, with a combination of "mandatory" provisions (NGBS) or "prerequisites" (LEED) and point-valued environmentally preferable techniques and technologies. In each, satisfaction of all applicable mandatory measures plus accrual of sufficient points demonstrates a home's compliance at a chosen level.

In addition to the various compliance levels, three additional variables were considered in the evaluation to maximize its applicability:

- 1. Three climate zones are considered. Zones 3(A), 5(B) and 6(A) were selected due to the variance of their climates and the presence of major metropolitan areas in each with reasonably strong single family housing markets.
- 2. Both *LEED-H 2008* and *LEED v4 for Home Design & Construction [2013] (LEED v4 HD&C)* are analyzed and compared since the LEED residential program is presently within a transition period between these two rating systems.
- 3. Two energy code scenarios are evaluated:
  - The 2009 International Energy Conservation Code or IECC applies (which the majority of states use in some form)
  - The 2012 IECC applies (which is newer and not widely adopted)

In total, the report considers seventy-two distinct variable scenarios. In each, costs associated with meeting the assumed IECC version <u>are not</u> considered as "additional" costs toward certification. However, costs associated with meeting above-code, mandatory provisions prescribed by NGBS and/or LEED <u>are</u> factored in the comparison.

After mandatory/prerequisite costs, the evaluation employs a *Least Incremental Cost* approach to rank point-valued options and make selections that achieve cost-optimized compliance in each scenario. The same selections are then assumed for the energy performance comparison.

#### **Key Findings**

The scoring structure of the NGBS forces more balance across sustainability areas than is
required in either LEED system. The NGBS structure establishes more proportional consistency
and equality across all sustainability areas and the proportion of discretionary points that come
from areas of the user's choosing is much lower in the NGBS (16 – 22% of total points) than in
either LEED system (64 – 82% of total points in LEED-H 2008 and 65 – 83% in LEED v4 HD&C).

- Certification costs vary significantly and cost advantages shift between programs as different compliance levels, climate zone and code scenarios are assumed. Certification costs encompass any administrative fees combined with any incrementally higher construction costs required to move a project from code compliance to green program compliance. In all three systems, the cost of meeting mandatory/prerequisite items comprises a significant proportion of above-code construction costs at the lower NGBS and LEED compliance levels. The mandatory costs associated with NGBS compliance are significantly lower than the prerequisite costs for either LEED system, so NGBS certification is therefore less costly then LEED at the *Bronze/Certified* and *Silver* levels. This advantage decreases or reverses at the *Gold* and *Emerald/Platinum* levels. For example, in all three climate zones in both code scenarios, the cost of *Emerald* Level NGBS certification is calculated to be higher than LEED-H 2008 *Platinum* certification.
- Similarly, expected energy efficiency levels are highly sensitive to the variable set, occasionally resulting in significant performance advantages shifts between the programs as different scenarios are considered. The difference between expected performances is often fairly small (within 5%) but is occasionally considerable (15% or more.) In general, LEED v4 HD&C tends to result in higher energy performance than NGBS, which tends to result in higher performance than LEED-H 2008. However, there are instances where any advantage is negligible and several where advantages reverse.

Other notable energy-related findings:

- All three programs in all climate zones would generate at least a fifteen percent improvement over IECC 2009 at all levels with one exception: LEED-H 2008 would generate under twelve percent improvement in Climate Zone 3(A) at the Certified, Silver or Gold level.
- When IECC 2012 applies, LEED-v4 HD&C in climate zone 3(A) sets the highest mark for efficiency, achieving 44% over IECC 2009 savings at the *Platinum* level.
- The highest efficiency achieved with NGBS was 43% over IECC 2009 savings at the *Emerald* Level in Zone 6(A) (also when IECC 2012 applies.)
- The largest performance disparity between programs at a single level/code scenario was in Climate Zone 3(A) at the *Gold* level when IECC 2009 applies; nearly 31% improvement was achieved with NGBS compared to just under 12% improvement achieved with LEED-H 2008.

The NGBS and the LEED systems share similar structure and purpose. Both are capable of enhancing energy efficiency and other areas of a home's environmental performance. However, neither maintains a clear cost and environmental performance advantage across all possible scenarios.

This evaluation is intended to compare and contrast the implementation of these different programs in a small variety of places. It is important to note, the *Least Incremental Cost* approach to making selections is somewhat limiting; therefore, buyer preference will likely influence selections with some corollary impact on both compliance cost and energy performance.

# Background

Home Innovation Research Labs (Home Innovation) was tasked to compare construction costs, stringency, and minimum energy conservation building code requirements between three residential green building rating standard or systems:

- National Green Building Standard®/ICC 700-2012 (NGBS);
- LEED-H 2008; and
- LEED v4 for Homes Design and Construction [2013] (LEED v4 HD&C)

A reference home for each of three climate zones was specified to the minimum building code requirements of the IECC/IRC 2009 and IECC/IRC 2012.<sup>3</sup> The building codes provide the basis from which the incremental costs of green building standard compliance are measured.

# Introduction

## House Design Selected for the Study

The house selected to represent a "typical" detached singlefamily home meets the specifications established by a number of 2011 surveys conducted by both the National Association of Home Builders (NAHB) and Home Innovation. The design selected is a two-story, 2,320 square foot structure with four bedrooms, two and one half baths, and an attached two-car garage on a nearly one-half acre lot (21,780 square feet).<sup>4</sup> The home is constructed as a light frame structure with an I-joist floor system and truss component roof on a slab foundation or in-ground poured concrete foundation, dependent upon geographical siting.<sup>5</sup> The building's footprint measures 40' by 34'. The base house in Climate Zone 3 was assumed to have been constructed on a slab foundation, whereas those in climate zones 5 & 6 were assumed to have been built on in-ground basement foundations.

The house has a natural gas furnace and electric single zone air conditioner with equipment located in the conditioned, unfinished basement and some return ducting in the attic (approximately 40 percent of the return ducts in the attic under insulation.) The slab house furnace and water heater are located in the attic with supply and return ducting similarly located (approximately 60 percent in attic). In each of the geographical locations selected for this study, the house is served by both natural gas and electric utilities provided at the 2012 national



Courtesy: Landon Homes Figure 1. Typical Climate Zone 3 Design



Courtesy: Richmond American Homes Figure 2. Typical Climate Zone 5 Design



Courtesy: New Home Source Figure 3. Typical Climate Zone 6 Design

<sup>&</sup>lt;sup>3</sup> International Code Council (<u>www.iccsafe.org/Pages/default.aspx</u>)

<sup>&</sup>lt;sup>4</sup> Taylor, H. for NAHB 2011. *New Construction Cost Breakdown* (<u>www.nahb.org/fileUpload\_details.aspx?contentTypeID=3&contentID=169974&subContentID=393214</u>)

<sup>&</sup>lt;sup>5</sup> NAHB Research Center, 2011. *Builder Practices Survey*.

average cost of \$1.04/therm<sup>6</sup> and \$.1068/kWh<sup>7</sup>, respectively. The furnace, range, and water heater are fueled with natural gas; all other appliances are electric. Figure 1 through Figure 3 depict typical homes for sale in the metropolitan areas that conform to the design that was modeled for this analysis. Exterior claddings depicted in Figure 1 through Figure 3 vary from those of our "reference" house which is clad with horizontal vinyl siding and has an asphalt composition shingle roof.

Additional features included in the reference house are covered in Appendix D. Several presumed features that allowed the reference design to perform above code minimum (in some climate zones) include:

- .35/.30 (u value/SHGC) windows (typical values found in stock windows at big box suppliers);
- ENERGY STAR dishwasher and refrigerator (can be purchased for costs equal to a non-rated appliance);
- 80 percent AFUE furnace (cost equal to 78 percent unit); and
- Windows accounted for 8 percent of the exterior wall surface area per the architectural design that was used in the analysis (there were no windows on side walls).

The house is constructed on a lot that a builder purchased from a developer as a "finished lot" within a suburban subdivision that does not have a green building certification. The lot follows the national average size for lots of 20,614 square feet, or nearly half an acre.<sup>8</sup>

## **Geographical Location of the Design Selected for the Study**

The geographical locations of the houses in the study are identified in Table 1. The cities that were selected for the analysis correspond with current data on the top numbers of single-family detached housing permits issued in major metropolitan areas.

Climate Zone	Metro Area	Heating Degree Days (HDD) <sup>A</sup>	Cooling Degree Hours (CDH) <sup>A</sup>
3A	TX, Dallas/Ft. Worth	2,420	36,294
5B	CO, Denver/Aurora	6,023	5,908
6A	MN, Minneapolis/St. Paul	8,010	6,806

#### Table 1. Climate Zones and Metro Areas Covered in the Study

<sup>A</sup> Values utilized in the simulations produced with REMRate software.

## **Builder Demographics**

For the purposes of this analysis, the builder's operation was assumed to be sized to deliver 20 homes per year on scattered lots. At an average house price of \$310,619<sup>9</sup>, this represents an annual gross volume of \$6.2 million. Additional small volume builder demographics were attributed to the builder as required by the analysis and so stated.

Builders are assumed to observe standard business practices including contracts and Statements of Work (SOWs). The SOWs are expected to encompass industry best practices within the base bid price.

<sup>&</sup>lt;sup>6</sup> www.eia.gov/dnav/ng/ng pri sum dcu nus a.htm

<sup>&</sup>lt;sup>7</sup> www.eia.gov/dnav/ng/ng\_pri\_sum\_a\_EPG0\_PRS\_DMcf\_a.htm

<sup>&</sup>lt;sup>8</sup> Taylor, Heather. 2011 *New Construction Cost Breakdown*. www.nahb.org/fileUpload\_details.aspx?contentTypeID=3&contentID=169974&subContentID=393214

<sup>&</sup>lt;sup>9</sup> Taylor, H. for NAHB 2011. New Construction Cost Breakdown.

# Comparison Methodology – Least Incremental Cost

## **Estimate the Added Cost for each NGBS Practice**

Many of the building envelope details that make a home more airtight, water impervious, energy efficient, and, thus, comfortable and durable, require attention to these details in the design and subcontractor Scopes of Work and implementation, and very little added cost. The first such "no cost" practices selected toward the green rating were those that require the execution of broadly recognized industry and building science best practices, only, such as the *Mandatory* items in the NGBS. Practices which are employed to meet the minimum requirements of the building codes were also considered as "no cost" actions in this analysis.

Once the no-cost practices in the green building programs were identified and selected, each practice that would accrue points toward higher levels of certification was selected based on a least incremental cost approach that added the least expensive practices and features that were appropriate for the climate and design. Costs were developed and interpolated at the national level primarily from four sources. These are a Home Innovation database that was originally compiled in 2008 which has been updated and expanded over the ensuing five years, R.S. Means *Residential Cost Data* 2013<sup>10</sup>, and websites for major national manufacturers and retailers. Estimated cost for renewable energy features were derived from U.S. Department of Energy's National Renewable Energy Laboratory (NREL's) website, National Energy Efficiency Measures Database.<sup>11</sup> Some costs, i.e., the cost of an ENERGY STAR rated ceiling fan, were developed as a range from low to high due to the multitude of features that affect cost for these items. When a cost range was developed, the NGBS and LEED-H practice cost reflects the low end of the range. Costs may be customized for specific regions using the adjustment factor table in Appendix C or by substitution of

NGBS as it relates to a specific design in a specific climate. Record in the column created on the scoring spreadsheet. Divide the points awarded for each practice into the estimated cost and create a column for the quotient or "cost per point" Sort each chapter of the NGBS on the "cost per point" column. Select practices based on the least cost per point factored by aptness for the design and climate. In each chapter only select the minimum quantity of points required for each rating level. Compare the point costs in each chapter against the other chapters to select the additional points required for the rating from practices that represent the smallest cost increase.

Estimate the cost of each practice in the

Repeat the same process for each successive rating level.

**Figure 4. Process for Practice Selection** 

current bid prices. Costs are shown in the rating spreadsheets contained in Appendix A and Appendix B.

Because of the temporary nature of subsidies, costs were estimated without the factoring of local and federal tax incentives or utility company rebates. However, some of these are substantial enough to warrant investigation and incorporation in specific situations.<sup>12</sup>

<sup>&</sup>lt;sup>10</sup> Published by Reed Construction Data <u>http://rsmeans.reedconstructiondata.com/default.aspx</u>

<sup>&</sup>lt;sup>11</sup> National Renewable Energy Laboratory, National Energy Efficiency Measures Database, <u>www.nrel.gov/ap/retrofits/</u>

<sup>&</sup>lt;sup>12</sup> Available subsidies may be researched through <u>www.dsireusa.org/incentives/incentive.cfm?Incentive\_Code=US37F</u>

After the cost for the practice was estimated, a cost per point was tallied and the practices denoted in each chapter of the NGBS were sorted based on cost per point, by the process shown in Figure 4.

The performance path to energy efficiency in Chapter 7 of the NGBS presented an exception to the methodology. Section 701.1.1 provides the minimum performance path requirements and states that buildings complying with that path "shall exceed the baseline minimum performance required by the ICC IECC by 15 percent and shall include a minimum of two practices from section 704". Accordingly, any building seeking compliance with the performance path will earn at least 30 points from section 702 by demonstrating this required improvement over IECC. In practice, there are not enough possible points available in the sections allowed by the performance path (704 and 705) to satisfy the Energy Efficiency chapter point requirements at either the Gold or Emerald levels (which require energy point accumulations of 80 and 100 respectively) Therefore, employing the least cost approach, additional points from section 702 beyond those required by the performance path rules are needed to reach these two highest levels. As with all other chapters, cost was used to optimize the selection of the energy conservation measures that were used to meet the requisite points at all levels beyond Bronze within the Performance Path. However, the application of the approach differed slightly since, after achieving the initial 15 percent over 2009 IECC requirement, selections had to be cost optimized based on an additional comparison of the cost-per-points for 702 and 705 selections versus the cost per additional percent of energy performance improvement, each of which earns two points toward certification in Section 702.

REM/Rate v14.2, supported by Architectural Energy Corporation, is the software that was used for the energy simulation models. This software includes output titled "2012 NGBS Energy Performance Path Compliance Report" that compares a house to the reference 2009 IECC.

Other minor exceptions to the outlined process can usually be explained as the incorporation of "standard or best practice" details at the Bronze level. These preferred practices may have a cost attached that doesn't follow a least cost approach. This exception was made because these practices possibly should have been considered to be no cost practices as they are required by the building inspector or a regional environmental entity, but may not be mandated in the code itself. An example of the practice is the addition of flashing details to the architectural plans, NGBS 602.1.9. Flashing is required in the building code but often absent from the architectural plans, as was the case on the plans used for this analysis. The cost of compiling a standard details page spread over 20 houses is reflected in the Bronze level cost. That cost is also represented as the practice required to meet the LEED-H durability planning prerequisite, LEED 2008 ID 2.1.

To arrive at several ratings, a practice with a higher cost per point was selected because the aggregate cost of the practice was less than an alternate action that produced more points than were required at that level. As an example, in the rating of a Dallas home to the 2012 building code, in Chapter 5 of the NGBS, practices 503.1(3) and 503.1(5) are worth 4 and 3 points each, respectively (see Appendix A1). Cost estimates are \$140 and \$119 which breaks down to a cost per point of \$35 and \$40, respectively. The 3 point \$119 practice was selected for the Silver level and the other at the Gold, because three points were all that were required to complete the Silver rating and the overall cost of the latter practice was less than the alternative.

Overhead and administrative costs required to compile or create documents for certification were estimated as the actual time expenditure divided by the assumed annual production of 20 homes where the benefit of the activity would inure to all (e.g., development of knowledge teams and homeowner manuals). National average salaries were compiled from various internet sites and the salaries were

burdened by 33 percent; a mid-range multiplier used by employers to estimate the additional cost to salary of taxes and benefits.

#### **Selection of Universal Practices**

Site-specific practices that were deemed not to be replicable on a large scale or continuing basis were not selected for points toward the ratings. In some cases these practices were attributed an estimated cost based on the parameters described under the *Notes* section of the scoring spreadsheets shown in Appendix A. One such practice example, NGBS 503.2(7), covers the use of on-site or community-generated trimmings and mulch for landscaping. The cost for the practice reflects several hours for trucking and placing the material, however, these programs are not yet commonplace enough to assume that the material would be available nearby at no charge, thus the practice was not selected.

Several practices were deemed impractical for a suburban home in a community setting, such as practices NGBS 801.5(b) and (c), covering the installation of urinals and composting toilets. Despite a cost per point that might merit inclusion, the use of these in traditional homes was considered to be a marketing obstacle.

Likewise, where a reworking of the architectural plans might have indicated a lower cost per point than an alternate practice, these options were not selected. A builder embarking on a comprehensive plan to build a green home would be well-advised to develop the architectural plans with compliance to a green building standard or system in mind.

#### **Performance Approach to Energy Efficiency**

The NGBS and both versions of LEED-H allow two paths to certification in the *Energy Efficiency* section – Prescriptive and Performance. The Performance Path approach was used for the practices and point selection in this analysis.

### **Rate to the NGBS Initially Then Apply Practices to LEED Ratings**

This analysis started with the compilation of the NGBS ratings for a reference house built to both the 2009 and the 2012 IECC. The 2012 IECC base NGBS ratings were shared with U.S. Eco Logic<sup>13</sup>, an independent employee-owned company of whole house building science, energy, environmental, comfort and indoor air quality professionals accredited as NGBS Green verifiers and LEED-H raters. U.S. Eco Logic staff developed the LEED-H ratings using costs attributed to similar practices in the NGBS and assisted in the NGBS rating refinement for regional application, costs, and review and comment for this report.

### **Confidence Level & Caveats**

The approach taken in this analysis rests principally on the accuracy of the practice costs that have been developed based on national data. Across the country, costs will vary based on the skill sets of the available labor force, regional practice, and proximity to components' manufacture/extraction locations. This analysis presents one approach to estimation that can be easily modeled by builders in development of their own green building effort. Costs used in this analysis were developed from reputable sources and applied evenly to similar practices within each rating program.

To accommodate the aggregation of costs, overhead costs associated with program compliance were estimated, applied across the annual volume of 20 houses and included in the estimated cost per house. These included costs to develop a *Homeowner's Manual*, owner education, team training and

<sup>&</sup>lt;sup>13</sup> www.usecologic.com/

certification, and the interest carrying cost of the inventory (used in development of the cost for LEED v4 EQ 3, 48-hour pre-occupancy flush).

Both of the LEED-H systems require extensive pre-planning and attestation paperwork submission to support the integrative processes of design and construction for the specific site. Some of the associated costs may have been understated as some of the pre-construction interaction is the business of building, and was not regarded as an additional time or cost constraint.

The LEED v4 HD&C rating system was passed by ballot vote of USGBC membership on July 3, 2013 and the full program was unveiled in November 2013. Voluntary beta test sites are currently being solicited. Several new practices were incorporated in the new rating system that have yet to be defined and were included in this analysis at no cost in the *Regional Priority* and with a \$1,000 per point allowance in *Innovation*. These points were selected for the *Gold* and *Platinum* levels only, and represent place holders rather than specific practices, which are as yet unknown. The LEED v4 BD&C program will develop with a series of clarifications and performance rulings that may change assumptions that were made in this analysis.

# **Rating Systems**

## **Threshold Points for Rating Systems**

The NGBS rating system requires mandatory and minimum practices in five areas of sustainability at each level in the standard's rating format. In addition to these minimums, successively higher level ratings allow 50-100 of the point accumulation practices to be selected from any of the areas within the NGBS. The rating system and relationship of the points per section to the total is shown in Table 2.

National Green Building Standard™		Bronze		Silver		Gold		Emerald	
Areas of Environmental Impact	Mandatory		% Points Required at Rated Level		% Points Required at Rated Level		% Points Required at Rated Level		% Points Required at Rated Level
Lot Design Prep & Development	0	50	22%	64	18%	93	18%	121	19%
Resource Efficiency	11	43	19%	59	17%	89	17%	119	19%
Energy Efficiency	11	30	13%	60	17%	80	16%	100	16%
Water Efficiency	0	25	11%	39	11%	67	13%	92	14%
Indoor Environmental Quality	10	25	11%	42	12%	69	14%	97	15%
Operation, Maintenance, &									
Building Owner Education	9	8	3%	10	3%	11	2%	12	2%
Additional		50	22%	75	21%	100	20%	100	16%
Minimum Threshold	41	231	100%	349	100%	509	100%	641	100%

#### Table 2. Point Thresholds in the National Green Building Standard, ICC 700-2012

LEED-H 2008 similarly requires prerequisite practices and allows points for other preferred practices, as shown in Table 3. LEED-H 2008 allows an increasing proportion of the practices per areas of environmental impact to the user's discretion at each successive level. Consequently, in a LEED-H 2008 *Platinum* level home, as much as 82 percent of practices can be in environmental impact areas of the user's choosing. This is in contrast to the NGBS where about 20 percent of the points are at the rater's option regarding area of environmental impact at any rating level (ranging from 16-22 percent). Consequently NGBS compliance requires a more balanced spread of points across environmental impact areas, as four of the LEED-H 2008 areas require no minimum points other than the prerequisites, including the *Energy & Atmosphere* section which covers energy efficiency.

LEED-H 2008 (modified 4/1/13)		Certified		Silver		Gold		Platinum	
Areas of Environmental Impact	Prerequisit es		% Points Required at Rated Level		% Points Required at Rated Level		% Points Required at Rated Level		% Points Required at Rated Level
Innovation & Design	3	0	0%	0	0%	0	0%	0	0%
Location & Linkages & Sustainab	2	5	11%	5	8%	5	7%	5	6%
Materials & Resources	3	2	4%	2	3%	2	3%	2	2%
Energy & Atmosphere	2	0	0%	0	0%	0	0%	0	0%
Water Efficiency	0	3	7%	3	5%	3	4%	3	3%
Indoor Environmental Quality	7	6	13%	6	10%	6	8%	6	7%
Innovation in Operations (A&E)	1	0	0%	0	0%	0	0%	0	0%
Additional		29	64%	44	73%	59	79%	74	82%
Minimum Threshold	18	45	100%	60	100%	75	100%	90	100%

#### Table 3. LEED-H 2008 Point Thresholds

LEED-H 2008 has two prerequisites in the Energy & Atmosphere area—ENERGY STAR compliance and refrigerant management. Initially, this was interpreted to correlate to an alternative compliance method in the Energy Efficiency section of the NGBS that recognizes compliance at the Bronze level when a building has an ENERGY STAR certification; however, as of this writing, the USGBC continues to accept ENERGY STAR version 2 in satisfaction of this prerequisite in the LEED-H 2008 system<sup>14</sup> whereas the 2012 NGBS cites the current version, 3, of ENERGY STAR. Compliance to Energy Star version 3 requires stricter insulation installation standards, a tighter building envelope tolerance, four additional quality control and performance testing checklists, sealed combustion equipment in cold climates, and tighter ducts than version 2, among other practical differences. Accordingly, the LEED-H 2008 Certified level minimum requirements and the Bronze level energy efficiency requirements in the NGBS are not deemed to be equivalent. LEED v4 HD&C maintains the prerequisite for ENERGY STAR compliance, citing version 3. The U.S. Environmental Protection Agency, the ENERGY STAR program's administrator, maintains that "each ENERGY STAR certified new home is independently verified to be at least 15 percent more energy efficient than a home built to the 2009 International Energy Conservation Code (IECC)."<sup>15</sup> Fifteen percent is also the minimum performance level required to reach the Bronze rating level in the NGBS, thus the newer LEED v4 HD&C is deemed to be of equal energy efficiency stringency at the entry level.

The recently approved LEED v4 HD&C will continue the previous version's prerequisites, with the exception of a requirement for construction waste diversion documentation that was dropped in the new version and the total points that are awarded at each level of merit. The threshold point scheme in the revised LEED v4 HD&C has been amended for a lower point threshold requirement than the original version, as shown in Table 4.

<sup>&</sup>lt;sup>14</sup> www.usgbc.org/Docs/Archive/General/Docs3638.pdf

<sup>&</sup>lt;sup>15</sup> www.energystar.gov/index.cfm?c=bldrs\_lenders\_raters.pt\_bldr

LEED v4 for HD&C		Certified		Silver		Gold		Platinum	
Areas of Environmental Impact	Prerequisites		% Points Required at Rated Level		% Points Required at Rated Level		% Points Required at Rated Level	Points	% Points Required at Rated Level
Integrative Process	0	0	0%	0	0%	0	0%	0	0%
Location & Linkages & Sustainable									
Sites & Regional Priority	3	4	10%	4	8%	4	7%	4	5%
Materials & Resources	2	0	0%	0	0%	0	0%	0	0%
Energy & Atmosphere	3	4	10%	4	8%	4	7%	4	5%
Water Efficiency	1	3	8%	3	6%	3	5%	3	4%
Indoor Environmental Quality	7	3	8%	3	6%	3	5%	3	4%
Innovation	1	0	0%	0	0%	0	0%	0	0%
Additional		26	65%	36	72%	46	77%	66	83%
Minimum Threshold	17	40	100%	50	100%	60	100%	80	100%

#### Table 4. LEED v4 HD&C Minimum Point Thresholds

As previously stated, following the performance path, an initial rating (*Bronze/Certified*) in the NGBS and LEED v4 HD&C should result in at least a 15 percent energy efficiency (EE) over the 2009 IECC. That 15 percent of energy savings satisfies EE requirements at any rating level in LEED v4 HD&C. Compliance with ENERGY STAR version 2 satisfies the requisite EE to rate at any level in LEED-H 2008, but does not result in a 15 percent energy savings above the 2009 IECC in the Climate Zone 3 house at the *Certified* rating level, as per Table 5. The minimum point requirement by environmental impact area at each level makes the selection of additional *Energy Efficiency* practices compulsory in the NGBS system.

#### Table 5. Percentage of Energy Efficiency Improvement (over 2009 IECC) at Each System Rating Level

		Dallas TX - Climate Zone 3				Denver CO - Climate Zone 5				Minneapolis MN - Climate Zone 6			
Dragray	m & Doting	Bronze/			Emerald/	Bronze/			Emerald/	Bronze/			Emerald/
Program & Rating	in a Raung	Certified	Silver %	Gold %	Platinum	Certified	Silver	Gold	Platinum	Certified	Silver	Gold	Platinum
		% EE	EE	EE	% EE	% EE	% EE	% EE	% EE	% EE	% EE	% EE	% EE
	NGBS	15.00%	15.00%	30.84%	30.84%	15.14%	15.14%	31.01%	32.45%	16.27%	22.52%	34.15%	34.15%
Щ Ш В	LEED-H 2008	11.90%	11.90%	11.90%	21.81%	15.77%	25.53%	25.53%	35.70%	15.51%	15.51%	25.03%	32.40%
200	LEED-H v4	17.47%	18.74%	18.74%	38.94%	24.43%	24.43%	34.45%	35.27%	28.80%	28.80%	28.80%	35.83%

LEED-H 2008 and LEED v4 HD&C have very similar minimum point thresholds per environmental impact area and no additional minimum point requirements at successively higher rating levels – only the aggregate point requirement increases for each rating level. However, because of the minimalist point structure inherent in LEED versions, each practice that earns one point typically encompasses several practices in the NGBS. For example, in LEED v4 HD&C's *Water Efficiency* area one point is awarded for a 10 percent reduction in water use (indoors and out) over standard practice. This could be deemed to equate to the NGBS' practices 801.2(1), an Energy Star dishwasher (2 points), 801.3(1), showerhead flow rates of 2.25 gpm or less (5 points), and 801.6.5(1) an evapotranspiration irrigation control (8 points).

LEED v4 HD&C allows a minimum shared point threshold between *Location & Linkages* and *Energy & Atmosphere*, for which the minimum threshold has been split between the two in this analysis. The LEED philosophy is that buildings allow the occupants to save energy in transportation (by siting closer to city centers and public transportation) or building energy usage. The NGBS, on the other hand, requires the building to meet strict energy savings thresholds while rewarding some of the transportation-related energy savings practices, as well, in the *Lot Design, Preparation & Development* area of environmental impact (Chapter 5).

LEED-H 2008's and LEED v4 HD&C's absence of increased minimum point thresholds in every environmental impact area at higher rating system levels allows more flexibility in selection of practice areas to focus on than is permitted by the NGBS. However, the absence of LEED system minimum point thresholds across all areas in either version provides little indication as to the environmental impact areas targeted by a project without seeing the project's scorecard. This is especially true at the higher LEED ratings.

## **Results: Selected Practices**

The typical practices that comprise the ratings in this analysis and the levels at which the practices are adopted within the programs are covered in Appendix A1-A3 (NGBS), Appendix B (LEED-H 2008), and Appendix C (LEED v4 HD&C), which are under separate covers.

To accommodate the difference in point structure between the programs, the LEED-H practices selected at successive rating levels may include higher level NGBS practices or practices that were not selected to satisfy the requirements of the NGBS rating. Here are two examples of this:

- Energy or Heat Recovery Ventilation (ERV or HRV) equipment was not selected for any of the NGBS ratings when the 2009 IECC was the base. The equipment was included in the houses in Climate Zones 5 and 6 Gold and Platinum ratings for LEED-H 2008 because the points were required to offset the five point adjustment for home size.
- The selected efficiency for a component covered by selected practices may differ between NGBS and LEED-H houses at rating levels to meet the point threshold requirements for each. For example, a 14.5 SEER air conditioner might meet the HERS score required for LEED-H 2008 additional points whereas a 16.0 SEER unit is required to meet the NGBS EE increase to achieve all of the points required to reach the next rating level.

# **Results: Costs of Rating Systems**

### **Minimum Cost of Certification**

The Table 6 through Table 8 indicate the costs of *Bronze/Certified* level certification to the NGBS, LEED-H 2008, and LEED v4 HD&C when the house is in compliance with the 2009 IECC in Climate Zone 5. These costs have been extracted from NGBS and LEED spreadsheets that are contained in Appendix A1-A3, Appendix B, Appendix C and the comprehensive list of mandatory practices in each of the rating systems found in Appendix G. *Verification & Inspection* costs are an estimate of the fees paid to rating system Verifiers and/or Raters. These are the independent third party licensed professionals who inspect the home and lot for compliance with the areas of environmental impact and perform the building/equipment testing that demonstrate rating system compliance.

Administrative Costs, Climate Zone 5, 2009 IECC, Bronze/Certified Rating Level	National Green Building Standard	LEED-H 2008 <sup>1</sup>	LEED v4 HD&C <sup>1</sup>
Verification & Inspection Services	\$430	\$430	\$430
Project Registration	\$0	\$0	\$0
Project Certification	\$200	\$0	\$0
Total Bronze/Certified Costs	\$630	\$430	\$430
<sup>1</sup> Based on USGBC's LEED for Homes Verification & Submittal G	uidelines For F	Project Teams	,
August 2009.			
<sup>1</sup> Add \$375 for registration and certification fees above Certified ra	ating level for a	II LEED.	

#### Table 6. Administrative & Certification Cost for Bronze/Certified Rating – Climate Zone 5, 2009 IECC

The NGBS shows the highest cost for administration and certification at the *Bronze/Certified* rating level because the U.S. Green Building Council (USGBC), LEED's certification entity, waives certification and registration fees totaling \$375 at that level. The USGBC fees apply to certifications at the Silver, Gold, and Platinum rating levels, thus the estimated cost for NGBS, LEED-H 2008, and LEED v4 HD&C certifications at all levels above Bronze/Certified are \$630, \$805, and \$805, respectively.

Table 7 and Table 8 indicate how Mandatory/Prerequisite Costs contribute to significant initial costs in the LEED-H 2008 and LEED v4 HD&C systems compared to that of the NGBS in which costs for mandatory practices are less than LEED-H 2008 by a factor of two and less than LEED v4 HD&C by a factor of four (at the *Bronze* and *Silver* rating levels).

	Prerequisite Practices	NGBS 2012	LEED-H 2008 <sup>1</sup>	LEED v4 HD&C <sup>1</sup>			
SS 1.1	Construction Activity Polution Prevention		\$500	\$500			
ID 2.1	Durability Planning	\$246	\$354	\$246			
	Durability Mgmt. Meet checklist requirements and have						
ID 2.2	Quality Assurance program in place. <sup>2</sup>		not cal	culated			
EA 1	ERERGY STAR v2		\$552				
EA P1	ENERGY STAR Version 3			\$3,538			
701.3	Third Party Building Leakage Testing	\$215					
MR P1	Certified Tropical Wood			\$645			
	Construction Waste Mgmt Planning & Documented						
MR 3.1	diversion rate for waste (1 hr. /wk. for 12 weeks)		\$896				
EQ 2.1 & EQ P2	Combustion Venting - Power or direct vent equipment <sup>1</sup>		\$610	\$305			
EQ. 9 & EQ P4, 902.3(a)	Radon Protection <sup>®</sup>	\$617	\$617	\$617			
EQ. P1	Ventilation			\$349			
EQ. P2	Combustion Venting / CO monitor per floor			\$99			
EQ. P3	Garage Polutant Protection			\$144			
AE P1	Ops & Training Manual	\$225	\$341	\$341			
Prerequisite	es - Bronze & Silver Levels	\$1,303	\$3,870	\$6,783			
Prerequisite	Prerequisites at Gold & Emerald Levels \$2,053 \$3,870						
<sup>1</sup> For LEED v4	HD&C in climate zones 5 and 6 this cost is reduced to \$305 becau	se only the w	ater heater i	equires			
power venting. (The furnaces are upgraded to direct vent by ENERGY STAR 3.0 compliance)							
<sup>2</sup> This can be satisfied with a series of checklists, per the Rating System.							
<sup>3</sup> Not all Climate Zone 5 locations are in a Radon Zone 1, however, the houses in this study are.							

#### Table 7. Mandatory Practices for Bronze/Certified Rating – Climate Zone 5, 2009 IECC

Total Bronze/Certified Compliance Cost, Zone 5, 2009 IECC								
Cost Category	National Green Building Standard	LEED-H 2008 <sup>1</sup>	LEED v4 HD&C <sup>1</sup>					
Verification & Inspection Services	\$630	\$430	\$430					
Mandatory/Prerequisite Costs <sup>2</sup>	\$1,303	\$3,870	\$6,783					
Bronze Compliance Costs (Selected Features/Points)	\$668	\$865	\$565					
Total Bronze/Certified Costs of Compliance	\$2,601	\$5,165	\$7,778					
<sup>1</sup> Based on USGBC's LEED for Homes Verification & Submittal Guidelines For Project Teams , August								
2009. Add \$375 for registration and certification fees above Certified rating level for all LEED.								
<sup>2</sup> Add \$750 to NGBS mandatory costs at the Gold & Emerald levels for dual flush toilets.								
ncludes \$617 for radon remediation for this project which is located in Radon zone 1 - all rating systems.								

#### Table 8. Compliance Costs for Bronze/Certified Rating – Climate Zone 5, 2009 IECC

## **Incremental Cost to Construct – 2009 IECC Compliant**

Based on the costs estimated for the practices described in the rating system worksheets (Appendices A-C), Figure 5 represents the estimated cost of compliance at each of the rating levels of the three green building rating systems for the design as if it had been constructed in Dallas, TX to the 2009 IECC. Figure 6 and Figure 7 follow this same reporting format for Denver, CO and Minneapolis, MN.

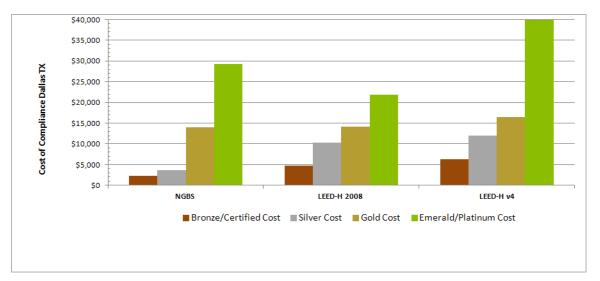


Figure 5. Cost of Rating System Compliance – Dallas, TX, Climate Zone 3, 2009 IECC Compliant

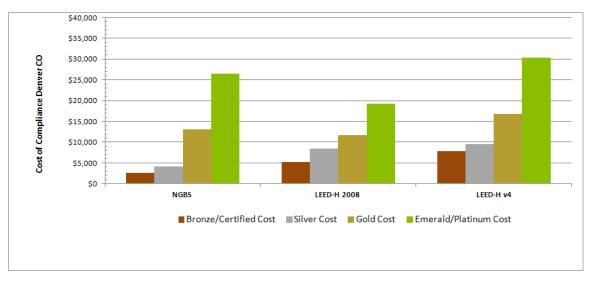


Figure 6. Cost of Rating System Compliance – Denver, CO, Climate Zone 5, 2009 IECC Compliant

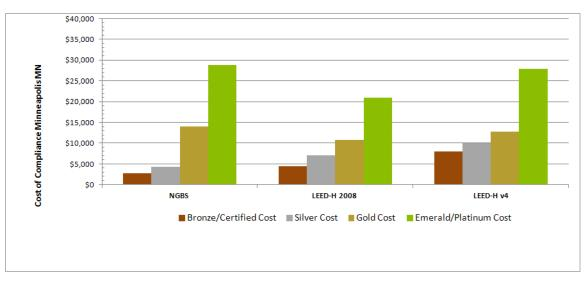


Figure 7. Cost of Programs – Minneapolis, MN, Climate Zone 6, 2009 IECC Compliant

Table 9 contains the numbers that support these graphs which indicate the following:

For 2009 IECC code-compliant houses:

- NGBS cost of compliance at the Bronze level ranges from \$2,300 \$3,000
- LEED-H 2008 cost of compliance at the *Certified* level ranges from \$4,600 \$5,200
- LEED-H v4 HD&C cost of compliance at the *Certified* level ranges from \$6,400 \$8,100
- NGBS cost of compliance at the *Silver* level ranges from \$3,700 \$4,200
- LEED-H 2008 cost of compliance at the *Silver* level ranges from \$7,100 \$10,300
- LEED v4 HD&C cost of compliance at the *Silver* level ranges from \$9,600-\$12,000

The cost of rating level compliance for LEED – H 2008 is roughly twice that of the NGBS at the lower rating levels, approximately equal to the cost of the NGBS at *Gold*, and less than NGBS at the

*Emerald/Platinum* level. The trend for NGBS compliance to cost less than LEED v4 HD&C continues at the *Gold* and *Emerald/Platinum* levels in climate zones 3 and 5; however, the range of the cost difference narrows considerably in climate zone 6 where LEED v4 HD&C shows a \$1,000 cost advantage over the NGBS at the highest rating level.

			Dal	las TX - Cl	limate Zon	e 3	Den	ver CO - C	limate Zo	ne 5	Minneapolis MN - Climate Zone 6			
	Program & Rating		Bronze/			Emerald/	Bronze/			Emerald/	Bronze/			Emerald/
			Certified	Silver	Gold	Platinum	Certified	Silver	Gold	Platinum	Certified	Silver	Gold	Platinum
				Cost (\$)	Cost (\$)	Cost (\$)	Cost (\$)	Cost (\$)	Cost (\$)	Cost (\$)	Cost (\$)	Cost (\$)	Cost (\$)	Cost (\$)
		NGBS	2,325	3,631	14,041	29,298	2,601	4,091	13,044	26,442	2,744	4,259	13,992	28,801
		LEED-H 2008	4,719	10,282	14,156	21,825	5,164	8,402	11,712	19,193	4,522	7,038	10,762	20,999
		LEED-H v4	6,357	11,939	16,492	39,849	7,777	9,532	16,712	30,291	8,010	10,033	12,725	27,945

Table 9. Cost of Rating System Compliance at Levels, 2009 IECC Compliant

#### **Costs by Area of Environmental Impact**

Incongruous parallels exist between the NGBS and LEED v4 HD&C program areas of sustainability. The point trade-off that LEED v4 HD&C allows between *Location & Linkages* and *Energy & Atmosphere* indicates the program's equal treatment of transportation energy savings and building energy savings, whereas the NGBS is more focused on building energy savings. The owner education and maintenance component in LEED v4 HD&C has been tallied in the related environmental impact area. The environmental impact area supported by *Innovation* and *Regional Priority* practices will likely be situational. To tally these—*Sustainable Sites, Location & Linkages, Integrative Process,* and *Regional Priority*—are included in *Lot Development* and *Innovation* is included in the *Maintenance & Ed*ucation area. Because of this, no correlation has been made between the costs associated with compliance based on the sustainability area; however, a sample graph of each system's costs per environmental impact area is shown in Figure 8, Figure 9, and Figure 10 for a *Silver* rated house built in compliance with 2009 IECC in the three climate zones.

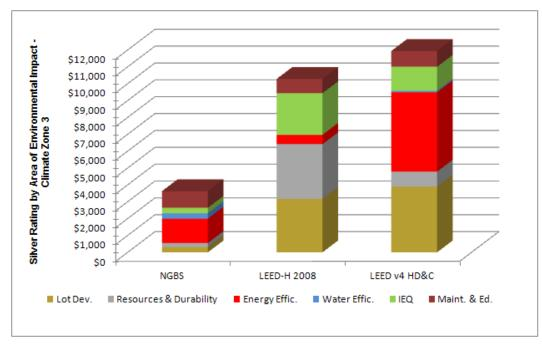


Figure 8. Compliance Cost by Environmental Impact Area, Climate Zone 2, Silver Rating, 2009 IECC Compliant

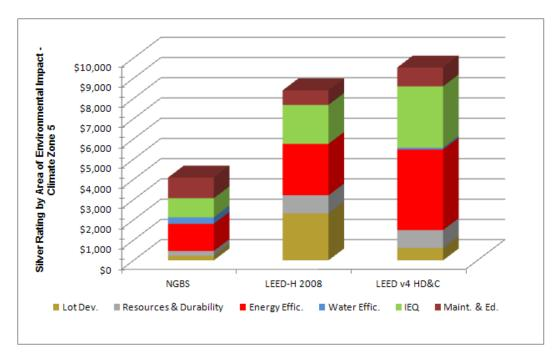


Figure 9. Compliance Cost by Environmental Impact Area, Climate Zone 5, Silver Rating, 2009 IECC Compliant

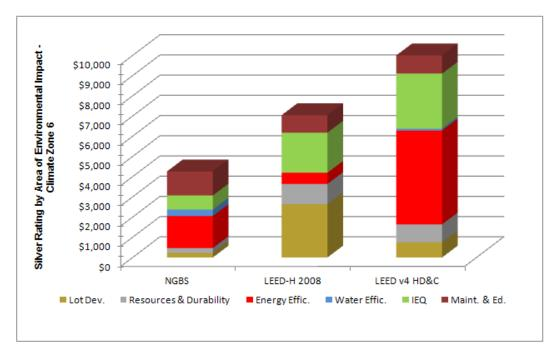


Figure 10. Compliance Cost by Environmental Impact Area, Climate Zone 6, Silver Rating, 2009 IECC Compliant

## **Illustration of Minimum Energy Efficiency Requirements**

LEED-H 2008 energy savings at the *Certified* level is lower than the NGBS *Bronze* level in climate zone 3, although the rating cost is double that of the NGBS. Approximately \$1,000 of the \$2,400 difference is due largely to a prerequisite requirement to document construction waste diversion from landfills (MR3.1). The prerequisite is optional and awarded up to 3 points in the new LEED-H v4 HD&C version.

A 2009 IECC compliant house rated using LEED v4 HD&C shows higher energy efficiency at the Certified and Silver levels than the same house rated to the NGBS *Bronze* and *Silver* levels due to the differences in the base metrics of each system – Energy Star version 3 and 2009 IECC, respectively. Energy Star version 3 requires more stringent energy performance for windows and HVAC equipment and greater building envelope tightness than is required by the 2009 IECC in all climate zones. At higher rating levels the simulated energy efficiency is generally comparable between the two systems (assuming the LEED professional selects similar *Energy & Atmosphere* features). LEED v4 HD&C's estimated cost at the *Certified (Bronze*) or *Silver* level exceeds the NGBS by a factor of at least two.

Table 5 contains the energy efficiency percentages simulated for the subject house in the stated climate zone locations built to be compliant with the 2009 IECC. The same information is depicted graphically in Figure 11, Figure 12, and Figure 13. The NGBS and LEED v4 HD&C systems indicate more comparable energy efficiency at rated level than does LEED-H 2008.

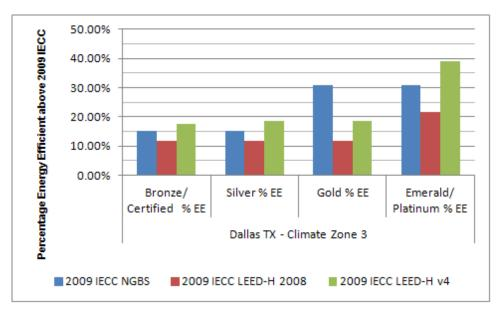


Figure 11. Simulated Energy Efficiency at Rated Level for Each System

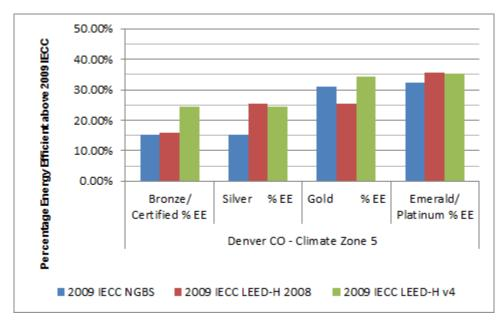


Figure 12. Simulated Energy Efficiency at Rated Level for Each System

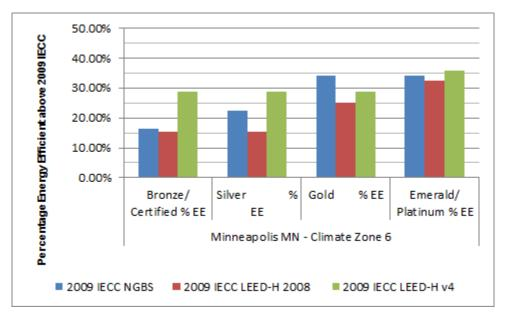


Figure 13. Simulated Energy Efficiency at Rated Level for Each System

### **Incremental Cost to Construct – 2012 IECC Compliant**

#### About the 2012 IECC

The adoption of the 2012 IECC increases the "baseline house cost" metric of this study by \$4,000 - \$7,000 dependent on climate zone. Table 10 identifies these added costs as they are largely responsible for NGBS program compliance in the *Energy Efficiency* section at the *Bronze* level in cases where

compliance to the 2012 IECC applies. Houses compliant with the 2012 IECC and rated to both LEED-H 2008 and LEED v4 HD&C systems would also incur these added costs and energy efficiency benefits.

Location	Texas	Denver	Minneapolis
Practice/Component			
R-5 sheathing			\$3,117
R-20 walls	\$3,144		
R-19 bsmt walls		\$477	
R-38 ceiling	\$635		
R-49 ceiling		\$952	
Duct Sealing (8% out vs. 4%)	\$220	\$220	\$220
Building leakage testing <sup>A</sup>	\$150	\$150	\$150
Bath fan controllers for			
exhaust ventilation	\$266	\$266	\$266
3 ACH 50	\$1,224	\$1,224	\$1,224
.35/.25 wdws	\$1,145		
.32/.40 wdws		\$641	\$641
2012 Base Cost Increase	\$6,783	\$3,930	\$5,618

Table 10. Estimated Additional Cost of 2012 IECC Compliance over the 2009 IECC

"Some ductwork in attic. Approximate cost of \$150 for duct leakage testing not included as it was required under IECC 2009 403.2.2 Sealing Mandatory.

The adoption of the energy efficient practices in the 2012 IECC is more than sufficient to satisfy the 15 percent minimum certification level for *Energy Efficiency* in the NGBS. The added cost to comply with the 2012 IECC is partially recouped by lower costs to comply with the rating systems, Table 11. When compared with Table 9, the cost of rating compliance within the systems decreases between approximately 0 - \$5,000 for each of the three rating systems with the highest savings for rating compliance seen in climate zones 5 and 6. In addition, both LEED-H versions indicate similar energy efficiency performance expectations as the NGBS – ranging from less than 1 percent worse (LEED-H 2008) to four percent better (LEED v4 HD&C) than the NGBS, but at costs greater by a factor between two and three Table 9 and Table 11.

The 2012 IECC has not been widely adopted by the states at the date of this report. Several states that have adopted the code have adopted it with exceptions that change the baseline metrics used in energy efficiency calculations which will reduce the expected energy efficiency of the ratings at the lowest levels in all of the systems.

		Dal	llas TX - C	limate Zon	e 3	Den	ver CO - C	limate Zo	ne 5	Minneapolis MN - Climate Zone 6				
Program & Rating		Bronze/ Certified Cost (\$)	Silver Cost (\$)	Gold Cost (\$)	Emerald/ Platinum Cost (\$)	Bronze/ Certified Cost (\$)	Silver Cost (\$)	Gold Cost (\$)	Emerald/ Platinum Cost (\$)	Bronze/ Certified Cost (\$)	Silver Cost (\$)	Gold Cost (\$)	Emerald/ Platinum Cost (\$)	
8	NGBS	1,372	2,433	14,569	29,556	2,088	2,702	10,730	22,385	2,426	2,881	9,225	23,903	
13 IE	LEED-H 2008	4,370	5,762	11,962	19,840	4,593	6,878	11,721	20,985	4,510	6,612	10,456	20,578	
	LEED-H v4	6,378	8,927	13,784	36,160	6,366	8,263	11,442	25,503	6,535	7,536	11,195	24,401	

#### Table 11. Cost of Rating System Compliance at Levels, 2012 IECC Compliant

	am & Rating	Dal	las TX - Cl	limate Zon	e 3	Den	ver CO - C	limate Zor	ne 5	Minneapolis MN - Climate Zone 6				
Dragra		Bronze/			Emerald/	Bronze/			Emerald/	Bronze/			Emerald/	
Progra		Certified	Silver %	Gold %	Platinum	Certified	Silver	Gold	Platinum	Certified	Silver	Gold	Platinum	
			EE	EE	% EE	% EE	% EE	% EE	% EE	% EE	% EE	% EE	% EE	
	NGBS	21.70%	21.70%	30.99%	30.99%	25.54%	25.54%	37.70%	37.70%	29.57%	29.57%	29.57%	43.07%	
12 IE	LEED-H 2008	22.10%	22.10%	22.10%	29.69%	24.80%	24.80%	24.80%	33.25%	27.00%	27.00%	36.21%	36.21%	
20,	LEED-H v4	23.31%	23.31%	23.31%	44.38%	28.11%	28.11%	34.33%	36.74%	30.98%	30.98%	38.59%	38.59%	

# Table 12. Percentage of Energy Efficiency Improvement (over 2009 IECC) at Each System Rating Level for a 2012 IECC Compliant House

The 2012 building code requires R-5 continuous insulation on exterior walls with R-20 cavity insulation and a maximum of three air changes per hour at 50 pascals (3 ACH50) with 4 percent maximum duct leakage, which combines with the other stated house features and the cold climate to rank the Minneapolis house, built to that code, at nearly 15 percent more efficient than its 2009 counterpart. The energy savings created by adoption of the more stringent code earns 58 points at the *Bronze* level rating in the NGBS. In a similar outcome, the HERS rating of a house compliant with the 2012 IECC house earns 18 of the 40 total points required for a *Certified* rating in LEED v4 HD&C.

For 2012 IECC code-built houses:

- NGBS cost of compliance at the *Bronze* level ranges from \$1,400 \$2,600
- LEED-H 2008 cost of compliance at the *Certified* level ranges from \$4,300 \$4,600
- LEED-H v4 HD&C cost of compliance at the *Certified* level ranges from \$6,300 \$6,500
- NGBS cost of compliance at the *Silver* level is approximately \$2,700 (\$1,000 to \$1,500 less than a 2009 IECC compliant house)
- LEED-H 2008 cost of compliance at the *Silver* level ranges from \$5,800 \$6,900 (\$1,500 \$3,000 less than a 2009 IECC compliant house)
- LEED v4 HD&C cost of compliance at the *Silver* level ranges from \$7,600 \$9,000 (\$2,000 \$3,000 less than a 2009 IECC compliant house)

The cost comparison of compliance in each of the rating systems at each level which is represented in Table 11 have been graphed for each of the three climate zones in this analysis in Figure 14, Figure 15, and Figure 16.

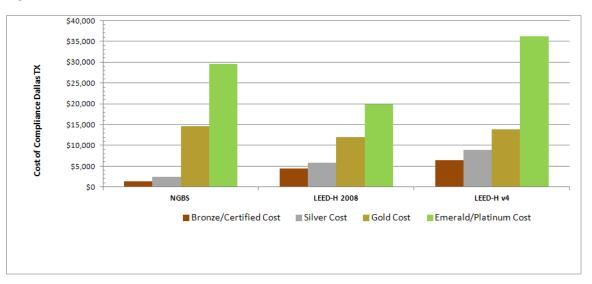


Figure 14. Cost of Rating System Compliance – Dallas, TX, Climate Zone 3, 2012 IECC Compliant

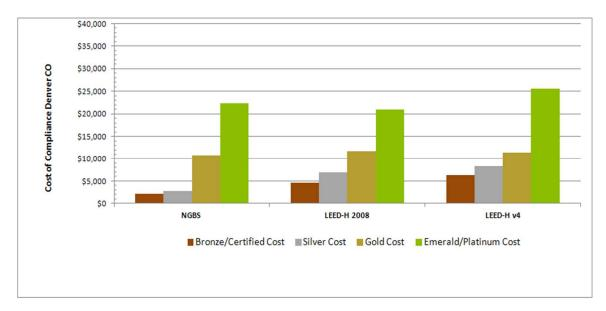


Figure 15. Cost of Rating System Compliance – Denver CO, Climate Zone 5, 2012 IECC Compliant

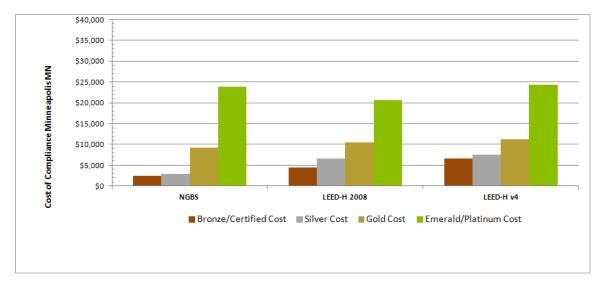


Figure 16. Cost of Rating System Compliance – Minneapolis MN, Climate Zone 6, 2012 IECC Compliant

### **Costs by Area of Environmental Impact**

Comparison of the rating systems by costs associated with each area of environmental impact for a house built in compliance with the 2012 IECC highlights the balanced approach inherent to the NGBS rating method. (The bar graph indicates cost and the colored bands in the bar graph indicate area of environmental impact. In each of the climate zones shown, all of the environmental impact areas are represented and each area has similar weight in the bar graphs that represent the NGBS silver ratings.

The bar graphs also contain an axis on the right hand side of the graphic that includes the percentage of energy efficiency that is associated with the costs at the *Silver* rating level in each of the systems. The energy efficiency data is shown numerically in Table 11.

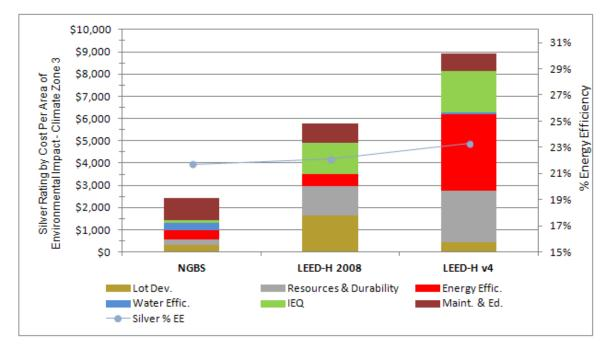


Figure 17. Compliance Cost by Environmental Impact Area, Climate Zone 3, Silver Rating, 2012 IECC Compliant

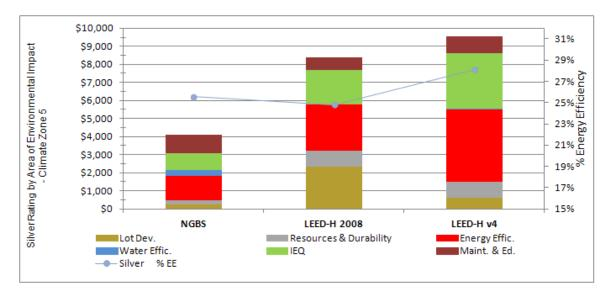


Figure 18. Compliance Cost by Environmental Impact Area, Climate Zone 5, Silver Rating, 2012 IECC Compliant

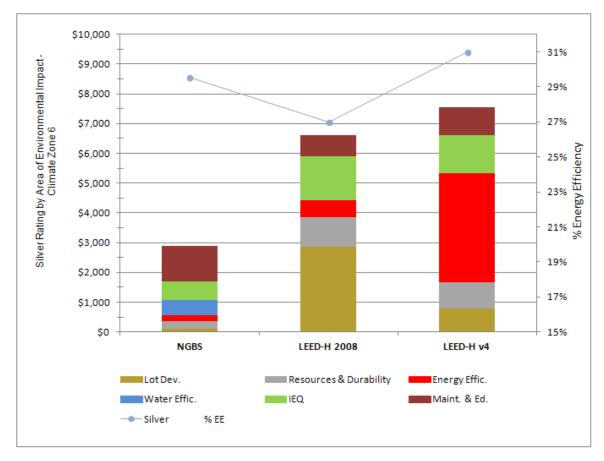


Figure 19. Compliance Cost by Environmental Impact Area, Climate Zone 6, Silver Rating, 2012 IECC Compliant

# **Results: Program Stringency Comparison**

## **Prerequisites**

Builders generally agree that the additional cost of compliance with ENERGY STAR version 3 is in the several thousand dollars range.<sup>16</sup> The EPA prepared cost estimates in the range of \$3,550 - \$5,190 using a 2006 RSMeans labor rate of \$46 (burdened with overhead and profit).<sup>17</sup>

The estimated ENERGY STAR compliance costs in this analysis range from \$2,400 - \$4,200 to comply with the minimum requirement of LEED v4 HD&C (See Appendix F). Approximately 75 percent of the cost of compliance covers the cost of upgraded equipment or building envelope thermal resistance components (radiant barrier, windows, and air seal); 15 percent of cost applies to HVAC duct layout enhancements and HVAC equipment commissioning practices that are broadly accepted within the industry as contributory to performance and comfort improvement, but are not all measured well by computer simulation software. The final 10 percent covers the expense of third party verification of checklists and performance. Many of these same practices provide the NGBS *Energy Efficiency* section 704 points that were typically selected for the Silver rating.

### **Home Size Adjustment**

The NGBS, LEED-H, and ENERGY STAR all have formats for rewarding buildings with a small conditioned footprint and penalizing those with conditioned area greater than a threshold size based on number of bedrooms. The houses in Zones 5 and 6 were penalized by five points in the LEED-H 2008 version for the addition of a conditioned basement foundation. LEED v4 HD&C follows the format of ENERGY STAR in assessing the house size adjustment and exempts in-ground basements, resulting in 3.5 points earned for house size adjustment in that rating system. The NGBS approach only measures above grade square footage, following ANSI Z765 methodology<sup>18</sup>, thus all three houses were treated the same in the NGBS rating system (awarded six points in *Resource Efficiency*.)

Standard	Reference	House Size	Recognized Ir	n Each System						
Stanuaru	house size	Dallas	Denver	Minneapolis						
NGBS <sup>A</sup>	4000	2320	2320	2320						
Points		6	6	6						
ENERGY STAR v3 <sup>B</sup>	2800	2320	2320	2320						
LEED-H 2008	2600	2320	3280	3280						
Points		4	-5	-5						
LEED-H v4 <sup>C</sup>	2800	2320	2320	2320						
Points		4	4	4						
<sup>A</sup> Only sq. ft. of stories at	ove grade cour	nted; per ANSI Z	765.							
<sup>B</sup> No penalty for inground	<sup>8</sup> No penalty for inground basement with 1/2 of gross surface area burie									
°Follows ENERGY STAR	criteria and aw									

#### Table 13. Example of House Size Adjustment Tabulations

<sup>&</sup>lt;sup>16</sup> Clapham, Kyle, *Professional Builder* 4/13. *Earning the Star*, p.56. "...Houston-based David Weekley spends an additional \$2,000-\$3,500 per house to comply with [ENERGY STAR] Version 3."

<sup>&</sup>lt;sup>17</sup> U.S. Environmental Protection Agency website, ENERGY STAR Qualified Homes, Version 3 Savings and Cost Estimate Summary. <u>www.energystar.gov/ia/partners/bldrs\_lenders\_raters/downloads/EstimatedCostandSavings.pdf</u>

<sup>&</sup>lt;sup>18</sup> American National Standards Institute, Square Footage-Method for Calculating: ANSI Z765.

Strictly speaking, there was no correlation between point values awarded in the green rating systems that could be identified. Table 13 is included to highlight the impact that a (conditioned) basement foundation has on a house's LEED-H 2008 rating – 10 percent of the points required at Certified are added to the minimum threshold requirement. LEED v4 HD&C has adjusted that to align with ANSI Z765 which is the methodology recognized for house sale price valuation of floor area by its location within the structure.

## The Rigor of Increasing Minimum Point Thresholds for All Environmental Impact Areas at Higher Rating Levels

The NGBS' progressively higher minimum point requirements in each area of environmental impact forces the balanced outcome that is evident by the color bands represented for the NGBS rating in the preceding bar graphs (Figure 17, Figure 18, and Figure 19). The graph in Figure 20 also shows the increasing cost per point of NGBS compliance at higher levels and the disproportionately larger investment required to meet the requirements of the *Energy Efficiency* section. At the Gold level where 30 additional points were required for compliance, each *Energy Efficiency* point carries a cost of approximately \$80, more than double the cost of points for any other area of environmental impact at this rating level. Nonetheless, the scale of minimum points per environmental impact area regimen of the NGBS compels the selection of the higher cost energy efficiency points/practices over low-cost points/practices benefitting alternative environmental impact areas. Conversely, in the LEED-H systems it is allowable to select entirely from practices in areas other than energy efficiency to reach higher rating levels.

Cost for the *Bronze* level rating includes the current \$200 NGBS certification fee for NAHB members, when using the NGBS Green Certified program administered by Home Innovation Research Labs.

An estimated \$430 in Verifier fees covering four hours of professional time is used as the administrative fee. (Four hundred thirty dollars is the assumed cost for professional consultation for each of the rating systems.) These are included in the *Education* section where one-half point values are the norm, amplifying that section's cost per point at the low end of the rating scale.

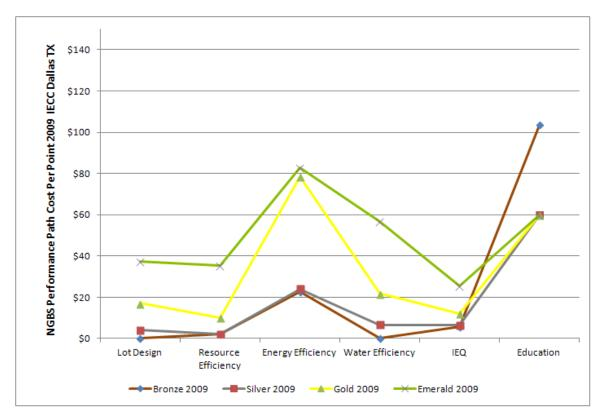


Figure 20. Cost per Point for NGBS Compliance at Rating Levels – 2009 IECC, Zone 3

Minimum point thresholds at all rating levels make the NGBS a more rigorous rating system across all of those environmental impact areas that it encompasses – lot, resources, energy, water, indoor environment, and operation. The LEED-H 2008 and LEED v4 HD&C systems can be employed to match the same performance as the NGBS but do not require the same balanced outcome.

# Conclusion

Each of the three programs evaluated in this analysis rate the sustainability of a house by recognition of the preferred materials and practices of its construction via a point system. The point system for an NGBS rating is applied relatively evenly to all of the areas that have been defined as sustainable objectives – lot development, material resources management and durability, energy efficiency, water efficiency, and indoor environmental quality – with increasing minimum point thresholds in each environmental impact area required for each rating level increase. The LEED-H point systems require minimum point thresholds only at the *Certified* rating level with no prescribed point increase requirement by environmental impact area with successive rating levels.

By its reference to ENERGY STAR version 2 rather than the more recent version 3, LEED-H 2008 loses any energy efficiency edge the rating system had once the 2009 IECC has been adopted. LEED v4 HD&C, slated for full implementation by June 2015<sup>19</sup>, and the NGBS move metrics for performance to levels significantly above the 2009 IECC, which is currently the adopted code in 30 States, Puerto Rico, and Guam. (Several states remain on a version of the code before 2009 or have a state code in place.)<sup>20</sup>

At the *Bronze/Certified* and *Silver* rating levels the NGBS is less costly to implement. At the higher rating levels the NGBS cost advantage narrows and is even surpassed by LEED v4 HD&C in Climate Zone 6, with a house in compliance with the 2009 IECC, at the *Emerald/Platinum* rating level, assuming the authors' interpretations of compliance actions are similarly interpreted by LEED's certification entity, the USGBC.

<sup>19</sup> Roberts, T. in Engineering News Record. 7/10/2013. *LEED v4 Approved by USGBC Members*. <u>http://enr.construction.com/buildings/sustainability/2013/0710-leed-v4-approved-by-usgbc-members.asp</u>

<sup>20</sup> www.iccsafe.org/gr/Documents/stateadoptions.pdf

# APPENDICES

# APPENDIX A1: NGBS Rating, Zone 3

(See attached separate file.)

Performa	Performance Scoring														
NGBS 200	NGBS 2009 IECC - Dallas TX														
	[	Bronze 200	9		Silver 2009	)		Gold 2009		Emerald 2009					
	Min	Actual	Cost	Min	Actual	Cost	Min	Actual	Cost	Min	Actual	Cost			
Chap 5	50	60	0	64	75	308	93	115	1,962	121	134	5,014			
Chap 6	43	112	246	59	118	246	89	137	1,397	119	167	5,939			
Chap 7	30	45	1,024	60	60	1,441	80	90	7,057	100	100	8,279			
Chap 8	25	43	0	39	48	320	67	73	1,590	92	105	5,971			
Chap 9	25	41	227	42	51	327	69	86	1,046	97	122	3,107			
Chap 10	8	8	828	10	17	989	11	17	989	12	17	989			
Add'l	50			75			100			100					
Total	231	349	\$2,325	\$349	369	\$3,631	\$509	518	\$14,041	\$641	645	\$29,298			

	Dalla	s TX Bronze	e 2012	Dalla	as TX Silver	2012	Dall	as TX Gold	2012	Dallas TX Emerald 2012		
	Min	Actual	Cost	Min	Actual	Cost	Min	Actual	Cost	Min	Actual	Cost
Chap 5	50	60	0	64	80	308	93	110	1,961	121	139	5,374
Chap 6	43	112	246	59	118	246	89	137	1,436	119	164	4,974
Chap 7	30	56	215	60	64	437	80	87	7,244	100	100	8,509
Chap 8	25	43	0	39	48	320	67	84	1,911	92	105	5,971
Chap 9	25	41	83	42	44	133	69	79	1,027	97	118	3,739
Chap 10	8	8	828	10	17	989	11	17	989	12	17	989
Add'l	50			75			100			100		
Total	231	320	\$1,372	349	371	\$2,433	509	514	\$14,569	641	643	\$29,556

# APPENDIX A2: NGBS Rating, Zone 5

(See attached separate file)

	Denv	ver Bronze	2009	Den	ver Silver	2009	Der	nver Gold 2	2009	Denver Emerald 2009			
	Min	Actual	Cost	Min	Actual	Cost	Min	Actual	Cost	Min	Actual	Cost	
Chap 5	50	60	0	64	70	222	93	115	1,962	121	134	5,014	
Chap 6	43	107	246	59	113	246	89	144	2,241	119	163	5,595	
Chap 7	30	40	550	60	60	1,337	80	92	5,336	100	100	6,269	
Chap 8	25	37	0	39	42	320	67	60	1,070	92	110	5,463	
Chap 9	25	52	950	42	52	950	69	79	1,419	97	119	3,084	
Chap 10	8	8	855	10	17	1,016	11	17	1,016	12	17	1,016	
Add'l	50			75			100			100			
Total	231	304	2,601	349	354	4,091	509	507	13,044	641	643	26,442	

	Denve	r CO Bronz	e 2012	Denv	er CO Silve	r 2012	Denv	er CO Golo	2012	Denver CO Emerald 2012			
	Min	Actual	Cost	Min	Actual	Cost	Min	Actual	Cost	Min	Actual	Cost	
Chap 5	50	60	0	64	67	103	93	96	467	121	132	3,952	
Chap 6	43	109	246	59	115	246	89	128	627	119	148	3,192	
Chap 7	30	68	314	60	68	314	80	105	4,244	100	114	5,604	
Chap 8	25	48	0	39	53	320	67	98	2,761	92	113	5,099	
Chap 9	25	41	700	42	42	730	69	78	1,641	97	117	3,548	
Chap 10	8	8	828	10	17	989	11	17	989	12	17	989	
Add'l	50			75			100			100			
Total	231	334	2,088	349	362	2,702	509	522	10,730	641	641	22,385	

See details under separate file.

# APPENDIX A3: NGBS Rating, Zone 6

(See attached separate file)

	Minneap	olis MN Br	onze 2009	Minneap	olis MN Si	lver 2009	Minnea	polis MN G	old 2009	Minneapo	olis MN Em	erald 2009
	Min	Actual	Cost	Min	Actual	Cost	Min	Actual	Cost	Min	Actual	Cost
Chap 5	50	60	0	64	75	222	93	115	1,962	121	134	5,014
Chap 6	43	107	246	59	113	246	89	134	1,462	119	161	5,789
Chap 7	30	43	770	60	72	1,582	80	140	5,910	100	150	7,825
Chap 8	25	37	0	39	42	320	67	84	2,145	92	113	5,373
Chap 9	25	42	700	42	42	700	69	68	1,325	97	115	3,612
Chap 10	8	8	1,028	10	17	1,189	11	17	1,189	12	17	1,189
Add'l	50			75			100			100		
Total	231	297	2,744	349	361	4,259	509	558	13,992	641	690	28,801

	Minneap	olis MN Br	onze 2012	Minneap	olis MN Si	lver 2012	Minnea	polis MN G	old 2012	Minneapo	olis MN Em	erald 2012
	Min	Actual	Cost	Min	Actual	Cost	Min	Actual	Cost	Min	Actual	Cost
Chap 5	50	55	0	64	67	103	93	110	2,462	121	127	4,059
Chap 6	43	109	246	59	115	246	89	135	1,355	119	161	4,935
Chap 7	30	69	215	60	69	215	80	84	316	100	117	4,736
Chap 8	25	37	320	39	40	511	67	76	1,781	92	102	5,099
Chap 9	25	43	617	42	43	617	69	90	2,122	97	117	3,885
Chap 10	8	8	1,028	10	17	1,189	11	17	1,189	12	17	1,189
Add'l	50			75			100			100		
Total	231	321	2,426	349	351	2,881	509	512	9,225	641	641	23,903

See details under separate file.

## APPENDIX B1A-F: LEED-H 2008 Ratings for 2009 IECC and 2012 IECC Compliance

See details under separate files.

### APPENDIX B2A-F: LEED-H v4 Ratings for 2009 IECC Compliance

See details under separate files.

## APPENDIX B2G-L: LEED-H v4 Ratings for 2012 IECC Compliance

See details under separate files.

## APPENDIX C: Location Adjustment Factors

	Location Adjustment
Metropolitan Area	Factor <sup>1</sup>
Atlanta, GA	0.87
Austin, TX	0.78
Boston, MA	1.22
Charlotte, NC	0.85
Chicago, IL	1.22
Dallas, TX	0.84
Denver/Aurora CO	0.90
Detroit, MI	1.06
Houston/Baytown, TX	0.84
Jacksonville, FL	0.82
Las Vegas, NV	1.03
Los Angeles, CA	1.08
Minneapolis, MN	1.14
Oklalhoma City, OK	0.77
Orlando, FL	0.88
Raleigh/Cary NC	0.86
Phoenix, AZ	0.86
San Antonio, TX	0.81
Seattle/Tacoma, WA	1.02
St. Louis, MO	1.03
<sup>1</sup> RSMEANS Residenti	al Cost Data 2013

# APPENDIX D: House Specifications

	3DallasTX	5DenverCO	6MinnMN
Lot Size (approx.)	75x300	75x300	75x300
Bsmt SF (unfinished)	n/a	960	960
1st SF	960	960	960
2nd SF	1,360	1,360	1,360
Finished SF	2,320	2,320	2,320
Duct, SF, supply	470	470	470
Duct, SF, return	174	261	261
Floor	TJI 230 11 7/8"	TJI 230 11 7/8"	TJI 230 11 7/8"
Floor, spacing	16"	16"	16"
Floor area, VT	472	472	472
Floor area, kitchen VT	260	260	260
Furnace AFUE	0.80	0.80	0.80
Furnace Fuel	natural gas	natural gas	natural gas
Furnace Location	attic	basement	basement
Roof Pitch	6/12	6/12	6/12
Slab, perimeter	148	148	148
Volume Bsmt		7,680	7,680
Volume 1st	6,480	6,480	6,480
Volume 2nd	12,800	12,800	12,800
Volume Total	19,280	26,960	26,960
Water Heater effic.	59%	59%	59%
Water Heater size	40 gallon	40 gallon	40 gallon
Water Heater Fuel	natural gas	natural gas	natural gas
Water Heater location	attic	basement	basement
Wall SF	2,664	2,664	2,664
Wdw % wall	8.14%	8.14%	8.14%
Wdw SF	229	229	229
Wdw specs	.35/.30	.35/.30	.35/.30
Conditioned SF	2,320	3,280	3,280
Other	Irrigation System	n/a	n/a

## APPENDIX E: Cost of ENERGY STAR version 2 for a 2009 IECC Compliant House

Estar version	on 2
6% duct leakage	\$111
Estar DW	\$0
Estar Fixtures (5)	\$315
30% cfl(+)	\$26
BD test	\$100
Total Energy Star	
version 2 Cost	\$552

## APPENDIX F: Cost of ENERGY STAR version 3 for a 2009 IECC Compliant House

Practices	Zone 3	Zone 5	Zone 6
ENERGY STAR COMPLIANT EQUIPMENT	100 - 100 - 100 - 100 - 100 - 100 - 100 - 100 - 100 - 100 - 100 - 100 - 100 - 100 - 100 - 100 - 100 - 100 - 100		2 
(Subtotal Component Costs)	\$2,021	\$2,507	\$3,171
Add 30% hi-eff. bulbs	\$13	\$13	\$13
Radiant barrier	\$872		
Window Modification .35/.30 to .30/.40		0	\$664
14.5 SEER AC	\$211		
90 AFUE furnace	-	\$1,232	\$1,232
61% water heater*	\$197	\$197	\$197
5ACH50	\$492		a constants
4ACH50		\$830	\$830
ENERGY STAR Dishwasher	\$0	\$0	\$0
ENERGY STAR Refrigerator	\$0	\$0	\$0
ENERGY STAR bath fans (3)	\$236	\$236	\$236
EA 1.1 ENERGY STAR CHECKLISTS			
(Subtotal Checklist Costs)	\$1,031	\$1,031	\$1,031
Estar checklist #1 - Thermal Enclosure	0	0	
4.4.5 Advanced Framing including insulated corners &		1.00000	
headers, ladder frames at intersecting walls & min. jacks.	0	N/A	N//
4.4.5 2x4 w/R-5 continuous	N/A	0	
Estar checklist #2 HVAC system - Contractor Checklist			_
1.1 Ventilation system installed that meets ASHRAE 62.2-			
2010 (Use supply air ducting)	0		
9. Air flow tests	0		1
10. Balance air flow	222	222	22
Estar checklist #3 HVAC system - Rater Checklist			
1. Review ACCA Manual J <sup>A</sup>	54	54	5
1.3 Verify supply & return system static pressure <sup>A</sup>	54	54	5
2. Duct Quality Inspection to be Performed at Close-in <sup>A</sup>	54	54	5
2.8 Pressure balanced bedrooms w/jump ducts	316	316	31
4.2 Rater measured duct leakage to out < 4CFM25 Test <sup>B</sup>	150	150	15
(Blower door & duct blaster tests)	0	0	
5.1 Whole building delivered ventilation measured by rater <sup>A</sup>	54	54	5
6.4 Continous ventilation has override controls	1		1
10.1 CAZ test (minimum 10 min. run) <sup>A</sup>	54	54	5
Estar checklist #4 - Water Mgmt. System Builder Chklst			, v
Required rater review <sup>A</sup>	54	54	5
1.7 Gasketed sump crock cover	20		2
TOTAL COST OF ENERGY STAR VERSION 3	20	20	2
COMPLIANCE	\$3,051	\$3,538	\$4,202
Contraction of the second s	40,001	40,000	Ψ <del>1</del> ,202
One half hour at professional rate of \$107.50/hr.	1		
Base house assumptions have at least some ducts in the attic, therefor	1. 		

### Cost of ENERGY STAR version 3 for a 2012 IECC Compliant House

3 Zone 5	Zone 6
17 \$1,666	\$2,331
\$2 \$2	\$2
72	
	\$664
11	
\$1,232	\$1,232
97 \$197	\$197
\$0 \$0	\$0
\$0 \$0	\$0
\$0 \$0	\$0
36 \$236	\$236
81 \$881	\$881
0 0	¢001
0 0	0
0 0	N/A
/A N/A	C
0 0	C
0 0	0
22 222	222
54 54	54
54 54	54
54 54	54
16 316	316
0 0	0.0
0 0	
54 54	54
54 54	54
54 54	54
20 20	20
98 \$2.547	\$3,211
98	\$2,547

#### 2012 IECC Cost of Energy Star v3 Compliance

<sup>A</sup>One half hour at professional rate of \$107.50/hr.

<sup>B</sup>Base house assumptions have at least some ducts in the attic, therefore code requires blower door and duct blaster testing. (\$300 cost in base house.)

## APPENDIX G: Mandatory/Prerequisites

National Green				
Building	LEE	ED-H	IE	CC
Standard™				
2012	2008	v4	2009	2012
Mandatory	Prerequisite	Prerequisite		
	Prerequisite	Prerequisite		
	Prerequisite			
		-		
		Checklist		
602.1.7 WRB, dry				
insulation. 602.1.9				
Flashing. 602.1.11 tile				
backing mat'l.				
carpet in wet areas.				
		Not required - MR 1		
	Prerequisite	point - See MR P2		
		Descentiaite		
No		Prerequisite		
	Prereguieite	Prereguisite		
		Frerequisite		
points	points	Prereguisite		
Mandatory - 701.4.3.1	Prerequisite	Prerequisite	Yes 402.4	Yes 402.4.1.2
Mandatan (a 0040		Prerequisite	100 ( ) ( = 6=	
		Dronogujato		Yes 402.4.1.2
		Prerequisite	<td>168 402.4.1.2</td>	168 402.4.1.2
be in reference				
house		Prerequisite		
		Prerequisite		
house		Prerequisite Prerequisite		
house 704.5.2.2 Optional		Prerequisite		
house 704.5.2.2 Optional points and cost				
house 704.5.2.2 Optional points and cost Mandatory for design		Prerequisite Prerequisite	Ves M1401 3	Ves 11401 3
house 704.5.2.2 Optional points and cost		Prerequisite	Yes M1401.3	Yes M1401.3
house 704.5.2.2 Optional points and cost Mandatory for design		Prerequisite Prerequisite	Yes M1401.3	Yes M1401.3
house 704.5.2.2 Optional points and cost Mandatory for design		Prerequisite Prerequisite Prerequisite	Yes M1401.3	Yes M1401.3
house 704.5.2.2 Optional points and cost Mandatory for design 701.4.1.1		Prerequisite Prerequisite Prerequisite	Yes M1401.3	Yes M1401.3
house 704.5.2.2 Optional points and cost Mandatory for design 701.4.1.1 704.3 Optional points		Prerequisite Prerequisite Prerequisite Prerequisite Prerequisite	Yes M1401.3	Yes M1401.3
house 704.5.2.2 Optional points and cost Mandatory for design 701.4.1.1		Prerequisite Prerequisite Prerequisite Prerequisite		
house 704.5.2.2 Optional points and cost Mandatory for design 701.4.1.1 704.3 Optional points	Estar v? allows 6t/	Prerequisite Prerequisite Prerequisite Prerequisite Prerequisite	R403.2.2 No duct	R402.4.1.2 No duct
house 704.5.2.2 Optional points and cost Mandatory for design 701.4.1.1 704.3 Optional points	Estar v2 allows 6%	Prerequisite Prerequisite Prerequisite Prerequisite Prerequisite	R403.2.2 No duct testing if located in	R402.4.1.2 No duct testing if located in
house 704.5.2.2 Optional points and cost Mandatory for design 701.4.1.1 704.3 Optional points	duct leakage to	Prerequisite Prerequisite Prerequisite Prerequisite Prerequisite Prerequisite Prerequisite	R403.2.2 No duct testing if located in cond. space; or test	R402.4.1.2 No duct testing if located in cond. space; or test
house 704.5.2.2 Optional points and cost Mandatory for design 701.4.1.1 704.3 Optional points		Prerequisite Prerequisite Prerequisite Prerequisite Prerequisite	R403.2.2 No duct testing if located in	R402.4.1.2 No duct testing if located in
house 704.5.2.2 Optional points and cost Mandatory for design 701.4.1.1 704.3 Optional points	duct leakage to	Prerequisite Prerequisite Prerequisite Prerequisite Prerequisite Prerequisite Prerequisite	R403.2.2 No duct testing if located in cond. space; or test	R402.4.1.2 No duct testing if located in cond. space; or test
house 704.5.2.2 Optional points and cost Mandatory for design 701.4.1.1 704.3 Optional points	duct leakage to	Prerequisite Prerequisite Prerequisite Prerequisite Prerequisite Prerequisite Prerequisite Prerequisite	R403.2.2 No duct testing if located in cond. space; or test	R402.4.1.2 No duct testing if located in cond. space; or test
house 704.5.2.2 Optional points and cost Mandatory for design 701.4.1.1 704.3 Optional points	duct leakage to	Prerequisite Prerequisite Prerequisite Prerequisite Prerequisite Prerequisite Prerequisite Prerequisite	R403.2.2 No duct testing if located in cond. space; or test	R402.4.1.2 No duct testing if located in cond. space; or test
house 704.5.2.2 Optional points and cost Mandatory for design 701.4.1.1 704.3 Optional points	duct leakage to	Prerequisite	R403.2.2 No duct testing if located in cond. space; or test	R402.4.1.2 No duct testing if located in cond. space; or test
	Building Standard™ 2012 Mandatory Mandatory 602.1.1Capillary breaks 602.1.3.1 Foundation drains 602.1.4.1Foundation damproof. 062.1.4.2 crawlspace VB 602.1.7 WRB, dry insulation. 602.1.9 Flashing. 602.1.11 tile backing mat'l. 602.1.13 ice barrier. 602.1.14 sloping architectural features 602.4.1 Finished grade. 901.6 No carpet in wet areas. No cost points - all practices required by SWMP (Base House) Not required Standard Practice no points Mandatory for 2012 code otherwise SOW - assumed to	Building Standard™     LEft       2012     2008       Mandatory     Prerequisite       602.1.1 Capillary     Prerequisite       Mandatory     Flashing. 602.1.3.1       Flashing. 602.1.9     Flashing. 602.1.19       Flashing. 602.1.19     Flashing. 602.1.11       Flashing. 602.1.14 sloping     architectural features       602.4.1 Finished     grade. 901.6 No       carpet in wet areas.     Prerequisite       No cost points - all     prerequisite       No cost points - all     Prerequisite       Not required     Prerequisite       Not required     Prerequisite       Mandatory - 701.4.3.1     Prerequisite       Mandatory for 2012     Code otherwise	Building Standard™         LEED-H           2012         2008         v4           Mandatory         Prerequisite         Prerequisite           Mandatory         Prerequisite         Prerequisite           Mandatory         Prerequisite         Prerequisite           Mandatory         Prerequisite         MR P1 Meet ENERGY           Standard PM         StaR Water Mgmt.         StaR Water Mgmt.           breaks 602.1.3.1         Foundation drains         Checklist           Foundation drains         602.1.4.1Foundation         Adver Mgmt.           602.1.4.1Foundation         Flashing. 602.1.9         Flashing. 602.1.9           Flashing. 602.1.11 tile         backing mat'l.         602.4.1 Finished           602.4.1 Finished         grade. 901.6 No         Prerequisite           carpet in wet areas.         Prerequisite         Prerequisite           No cost points - all prerequisite         Prerequisite         Prerequisite           Not required         Prerequisite         Prerequisite           Not required         Prerequisite         Prerequisite           Not required         Prerequisite         Prerequisite           Not required         Prerequisite         Prerequisite           Not required <td< td=""><td>Building Standard™         LEED-H         IEi           2012         2008         v4         2009           Mandatory         Prerequisite         Prerequisite         Prerequisite           Mandatory         Prerequisite         Prerequisite         Prerequisite           Mandatory         Prerequisite         Prerequisite         MR P1 Meet ENRGY           602.1.1Capillary         Prerequisite         STAR Water Mgmt.         Checklist           Foundation drains         602.1.3.1         Checklist         Checklist           602.1.4.1Foundation         daminus         Checklist         Standard*           602.1.7.WRB, dry         insulation. 602.1.9         Flashing. 602.1.11 tile         Standard*           Flashing. 602.1.14 sloping         architectural features         Standard*         Standard*           602.1.14 sloping         architectural features         Prerequisite         Prerequisite           Not required - MR 1         point - See MR P2         Prerequisite         Prerequisite           Not cost points - all         Prerequisite         Prerequisite         Standard Practice no           Not required         Prerequisite         Prerequisite         Standard Practice no           Standard Practice no         points         Prerequ</td></td<>	Building Standard™         LEED-H         IEi           2012         2008         v4         2009           Mandatory         Prerequisite         Prerequisite         Prerequisite           Mandatory         Prerequisite         Prerequisite         Prerequisite           Mandatory         Prerequisite         Prerequisite         MR P1 Meet ENRGY           602.1.1Capillary         Prerequisite         STAR Water Mgmt.         Checklist           Foundation drains         602.1.3.1         Checklist         Checklist           602.1.4.1Foundation         daminus         Checklist         Standard*           602.1.7.WRB, dry         insulation. 602.1.9         Flashing. 602.1.11 tile         Standard*           Flashing. 602.1.14 sloping         architectural features         Standard*         Standard*           602.1.14 sloping         architectural features         Prerequisite         Prerequisite           Not required - MR 1         point - See MR P2         Prerequisite         Prerequisite           Not cost points - all         Prerequisite         Prerequisite         Standard Practice no           Not required         Prerequisite         Prerequisite         Standard Practice no           Standard Practice no         points         Prerequ

Mandata and Decembric Dec	1 (0 - f 0)		1		1
Mandatory and Prerequisite Prace Estar checklist #4 - Water Mgmt.	ctices (2 of 2)				
System Builder Chklst					
Rater verification of checklist #4			Prereguisite		
Rater vernication of checklist #4	704.5.2.1 Points and		Frerequisite		
1.7 Gasketed sump crock cover	cost		Prerequisite		
In outketed camp creek corer	704.4.2(2) points and		Troroquisito		
EA 11.1 Refrigerant Charge Test	cost	Prerequisite	EA optional 1 point		
EA P2 Energy Metering - Install	Standard Practice no	Standard Practice no			
electric & gas meters	points	points	Prerequisite		
EA P3 Education of Occupant-	1001.1(3)				
		AE prerequisite is 1			
	Mandatory. Walkthru	hr walkthru; optional			
		points & costs for			
	cost.	add'l	Prerequisite		
701.4.3.3 Fenestration conforms					Roughly equivalent to
with NFRC 400 max. leakage					R402.4.1.2 Testing
_	Mandatory				(zones 3 and north).
701.4.3.4 - No or IC-rated					
recessed lights	Mandatory				
701.4.4 - Min. 50% hi-efficacy					
lighting/lamps	Mandatory			404.1-50% min.	R404.1 75% min.
801.5 - Water closets max. flush					
1.28 gallons for Gold & Emerald					
levels.	Mandatory				
MR 1.1 Framing Lumber Waste	Optional points with		Optional points with		
Factor < 10%	cost	Prerequisite	cost		
MR 3.1 Construction Waste Mgmt	Ontinent anists and		Ontinent and the sect		
Planning & Documented	Optional points and	D	Optional points and		
diversion rate for waste (1 hr. MR P1 Only use certified tropical	cost Optional points and	Prerequisite	cost		
wood	cost	Prerequisite	Prerequisite		
MR P2 Durability Management-	CUSI	Frerequisite	Frerequisite		
ENERGY STAR Water Mgmt.	See 602. Mandatories	See ID 2.1 and			
Checklist	under ID 2.1	ENERGY STAR 1.7			
EQ 5.1 & EQ P1 - Exhaust	2.1				
ventilation of 100cfm kitchen & 50		Prerequisite & fans	Prerequisite & fans		
cfm bath	902.1.1 Mandatory	Estar labeled	Estar labeled		
	ooz.n.n mandatory	Lotal laboloa	Coldi laboloa		
FG 2 & FG P2- Combustion					
EQ 2 & EQ P2- Combustion Venting - Power or direct vent	901.1.3 Optional				
EQ 2 & EQ P2- Combustion Venting - Power or direct vent equipment	901.1.3 Optional points and cost	Prerequisite	Prerequisite		
Venting - Power or direct vent		Prerequisite	Prerequisite		
Venting - Power or direct vent equipment	points and cost	Prerequisite Prerequisite	Prerequisite Prerequisite		
Venting - Power or direct vent equipment EQ 2 & EQ P2 - CO monitor on	points and cost Optional points and cost Optional points with			No, if house just	
Venting - Power or direct vent equipment EQ 2 & EQ P2 - CO monitor on each floor	points and cost Optional points and cost Optional points with cost 2009; Code	Prerequisite	Prerequisite	meets 7ACH50	ASHRAE 62.2
Venting - Power or direct vent equipment EQ 2 & EQ P2 - CO monitor on each floor EQ-4.1 & IEQ P1 - Basic Outdoor Ventilation - exhaust	points and cost Optional points and cost Optional points with cost 2009; Code requirement 2012.			· ·	ASHRAE 62.2 compliance.
Venting - Power or direct vent equipment EQ 2 & EQ P2 - CO monitor on each floor EQ-4.1 & IEQ P1 - Basic Outdoor Ventilation - exhaust EQ-5.1 & EQ P1- Basic Local	points and cost Optional points and cost Optional points with cost 2009; Code requirement 2012. Mandatory 902.1.1-	Prerequisite	Prerequisite	meets 7ACH50	
Venting - Power or direct vent equipment EQ 2 & EQ P2 - CO monitor on each floor EQ-4.1 & IEQ P1 - Basic Outdoor Ventilation - exhaust EQ-5.1 & EQ P1 - Basic Local Exhaust -Energy Star labeled	points and cost Optional points and cost Optional points with cost 2009; Code requirement 2012. Mandatory 902.1.1- Exhaust ventilation;	Prerequisite	Prerequisite	meets 7ACH50	
Venting - Power or direct vent equipment EQ 2 & EQ P2 - CO monitor on each floor EQ-4.1 & IEQ P1 - Basic Outdoor Ventilation - exhaust EQ-5.1 & EQ P1- Basic Local	points and cost Optional points and cost Optional points with cost 2009; Code requirement 2012. Mandatory 902.1.1- Exhaust ventilation; Optional points with	Prerequisite Prerequisite	Prerequisite Prerequisite	meets 7ACH50	
Venting - Power or direct vent equipment EQ 2 & EQ P2 - CO monitor on each floor EQ-4.1 & IEQ P1 - Basic Outdoor Ventilation - exhaust EQ-5.1 & EQ P1- Basic Local Exhaust -Energy Star labeled bath/kitchen fans	points and cost Optional points and cost Optional points with cost 2009; Code requirement 2012. Mandatory 902.1.1- Exhaust ventilation;	Prerequisite Prerequisite Prerequisite	Prerequisite	meets 7ACH50	
Venting - Power or direct vent equipment EQ 2 & EQ P2 - CO monitor on each floor EQ-4.1 & IEQ P1 - Basic Outdoor Ventilation - exhaust EQ-5.1 & EQ P1 - Basic Local Exhaust -Energy Star labeled bath/kitchen fans EQ-6.1 Distribution of Space	points and cost Optional points and cost Optional points with cost 2009; Code requirement 2012. Mandatory 902.1.1- Exhaust ventilation; Optional points with cost for Estar fans.	Prerequisite Prerequisite Prerequisite Prerequisite ACCA	Prerequisite Prerequisite Prerequisite	meets 7ACH50 requirement	compliance.
Venting - Power or direct vent equipment EQ 2 & EQ P2 - CO monitor on each floor EQ-4.1 & IEQ P1 - Basic Outdoor Ventilation - exhaust EQ-5.1 & EQ P1- Basic Local Exhaust -Energy Star labeled bath/kitchen fans EQ-6.1 Distribution of Space Heating & Cooling	points and cost Optional points and cost Optional points with cost 2009; Code requirement 2012. Mandatory 902.1.1- Exhaust ventilation; Optional points with cost for Estar fans. 701.4.2.3 Mandatory	Prerequisite Prerequisite Prerequisite	Prerequisite Prerequisite	meets 7ACH50	
Venting - Power or direct vent equipment EQ 2 & EQ P2 - CO monitor on each floor EQ-4.1 & IEQ P1 - Basic Outdoor Ventilation - exhaust EQ-5.1 & EQ P1 - Basic Local Exhaust -Energy Star labeled bath/kitchen fans EQ-6.1 Distribution of Space	points and cost Optional points and cost Optional points with cost 2009; Code requirement 2012. Mandatory 902.1.1- Exhaust ventilation; Optional points with cost for Estar fans. 701.4.2.3 Mandatory 902.2.3 No cost	Prerequisite Prerequisite Prerequisite Prerequisite ACCA	Prerequisite Prerequisite Prerequisite	meets 7ACH50 requirement	compliance.
Venting - Power or direct vent equipment EQ 2 & EQ P2 - CO monitor on each floor EQ-4.1 & IEQ P1 - Basic Outdoor Ventilation - exhaust EQ-5.1 & EQ P1- Basic Local Exhaust -Energy Star labeled bath/kitchen fans EQ-6.1 Distribution of Space Heating & Cooling	points and cost Optional points and cost Optional points with cost 2009; Code requirement 2012. Mandatory 902.1.1- Exhaust ventilation; Optional points with cost for Estar fans. 701.4.2.3 Mandatory 902.2.3 No cost points assigned -	Prerequisite Prerequisite Prerequisite Prerequisite ACCA Manuals J & D	Prerequisite Prerequisite Prerequisite	meets 7ACH50 requirement	compliance.
Venting - Power or direct vent equipment EQ 2 & EQ P2 - CO monitor on each floor EQ-4.1 & IEQ P1 - Basic Outdoor Ventilation - exhaust EQ-5.1 & EQ P1- Basic Local Exhaust -Energy Star labeled bath/kitchen fans EQ-6.1 Distribution of Space Heating & Cooling	points and cost Optional points and cost Optional points with cost 2009; Code requirement 2012. Mandatory 902.1.1- Exhaust ventilation; Optional points with cost for Estar fans. 701.4.2.3 Mandatory 902.2.3 No cost	Prerequisite Prerequisite Prerequisite Prerequisite ACCA	Prerequisite Prerequisite Prerequisite Not Required	meets 7ACH50 requirement	compliance.
Venting - Power or direct vent equipment EQ 2 & EQ P2 - CO monitor on each floor EQ-4.1 & IEQ P1 - Basic Outdoor Ventilation - exhaust EQ-5.1 & EQ P1- Basic Local Exhaust -Energy Star labeled bath/kitchen fans EQ-6.1 Distribution of Space Heating & Cooling EQ-7.1 & IEQ P5 - Merv 8 Filters	points and cost Optional points and cost Optional points with cost 2009; Code requirement 2012. Mandatory 902.1.1- Exhaust ventilation; Optional points with cost for Estar fans. 701.4.2.3 Mandatory 902.2.3 No cost points assigned -	Prerequisite Prerequisite Prerequisite Prerequisite ACCA Manuals J & D	Prerequisite Prerequisite Prerequisite Not Required	meets 7ACH50 requirement	compliance.
Venting - Power or direct vent equipment EQ 2 & EQ P2 - CO monitor on each floor EQ-4.1 & IEQ P1 - Basic Outdoor Ventilation - exhaust EQ-5.1 & EQ P1- Basic Local Exhaust -Energy Star labeled bath/kitchen fans EQ-6.1 Distribution of Space Heating & Cooling EQ-7.1 & IEQ P5 - Merv 8 Filters EQ-9.1 & IEQ P4 Radon-resistent	points and cost Optional points and cost Optional points with cost 2009; Code requirement 2012. Mandatory 902.1.1- Exhaust ventilation; Optional points with cost for Estar fans. 701.4.2.3 Mandatory 902.2.3 No cost points assigned -	Prerequisite Prerequisite Prerequisite Prerequisite ACCA Manuals J & D	Prerequisite Prerequisite Prerequisite Not Required	meets 7ACH50 requirement	compliance.
Venting - Power or direct vent equipment EQ 2 & EQ P2 - CO monitor on each floor EQ-4.1 & IEQ P1 - Basic Outdoor Ventilation - exhaust EQ-5.1 & EQ P1 - Basic Local Exhaust -Energy Star labeled bath/kitchen fans EQ-6.1 Distribution of Space Heating & Cooling EQ-7.1 & IEQ P5 - Merv 8 Filters EQ-9.1 & IEQ P4 Radon-resistent construction in High Risk Area	points and cost Optional points and cost Optional points with cost 2009; Code requirement 2012. Mandatory 902.1.1- Exhaust ventilation; Optional points with cost for Estar fans. 701.4.2.3 Mandatory 902.2.3 No cost points assigned - base assumption	Prerequisite Prerequisite Prerequisite Prerequisite ACCA Manuals J & D Prerequisite	Prerequisite Prerequisite Prerequisite Not Required Prerequisite	meets 7ACH50 requirement	compliance.
Venting - Power or direct vent equipment EQ 2 & EQ P2 - CO monitor on each floor EQ-4.1 & IEQ P1 - Basic Outdoor Ventilation - exhaust EQ-5.1 & EQ P1- Basic Local Exhaust -Energy Star labeled bath/kitchen fans EQ-6.1 Distribution of Space Heating & Cooling EQ-7.1 & IEQ P5 - Merv 8 Filters EQ-9.1 & IEQ P5 - Merv 8 Filters (Zone 1) EQ 10.1 & IEQ P3 - Garage	points and cost Optional points and cost Optional points with cost 2009; Code requirement 2012. Mandatory 902.1.1- Exhaust ventilation; Optional points with cost for Estar fans. 701.4.2.3 Mandatory 902.2.3 Mandatory 902.3 Mandatory 901.3 Air Seal Mandatory;	Prerequisite Prerequisite Prerequisite Prerequisite ACCA Manuals J & D Prerequisite	Prerequisite Prerequisite Prerequisite Not Required Prerequisite	meets 7ACH50 requirement	compliance.
Venting - Power or direct vent equipment EQ 2 & EQ P2 - CO monitor on each floor EQ-4.1 & IEQ P1 - Basic Outdoor Ventilation - exhaust EQ-5.1 & EQ P1- Basic Local Exhaust -Energy Star labeled bath/kitchen fans EQ-6.1 Distribution of Space Heating & Cooling EQ-7.1 & IEQ P5 - Merv 8 Filters EQ-9.1 & IEQ P5 - Merv 8 Filters (Zone 1) EQ 10.1 & IEQ P3 - Garage	points and cost Optional points and cost Optional points with cost 2009; Code requirement 2012. Mandatory 902.1.1- Exhaust ventilation; Optional points with cost for Estar fans. 701.4.2.3 Mandatory 902.2.3 No cost points assigned - base assumption 902.3 Mandatory 901.3 Air Seal Mandatory; Equipment in Cond.	Prerequisite Prerequisite Prerequisite Prerequisite ACCA Manuals J & D Prerequisite	Prerequisite Prerequisite Prerequisite Not Required Prerequisite	meets 7ACH50 requirement	compliance.
Venting - Power or direct vent equipment EQ 2 & EQ P2 - CO monitor on each floor EQ-4.1 & IEQ P1 - Basic Outdoor Ventilation - exhaust EQ-5.1 & EQ P1 - Basic Local Exhaust -Energy Star labeled bath/kitchen fans EQ-6.1 Distribution of Space Heating & Cooling EQ-7.1 & IEQ P5 - Merv 8 Filters EQ-9.1 & IEQ P5 - Merv 8 Filters EQ-9.1 & IEQ P3 - Garage Pollutant Protection - no HVAC in	points and cost Optional points and cost Optional points with cost 2009; Code requirement 2012. Mandatory 902.1.1- Exhaust ventilation; Optional points with cost for Estar fans. 701.4.2.3 Mandatory 902.2.3 Mo cost points assigned - base assumption 902.3 Mandatory 901.3 Air Seal Mandatory; Equipment in Cond. Space optional points	Prerequisite Prerequisite Prerequisite Prerequisite ACCA Manuals J & D Prerequisite Prerequisite	Prerequisite Prerequisite Prerequisite Not Required Prerequisite Prerequisite	meets 7ACH50 requirement	compliance.
Venting - Power or direct vent equipment EQ 2 & EQ P2 - CO monitor on each floor EQ-4.1 & IEQ P1 - Basic Outdoor Ventilation - exhaust EQ-5.1 & EQ P1 - Basic Local Exhaust -Energy Star labeled bath/kitchen fans EQ-6.1 Distribution of Space Heating & Cooling EQ-7.1 & IEQ P5 - Merv 8 Filters EQ-9.1 & IEQ P5 - Merv 8 Filters EQ-9.1 & IEQ P4 Radon-resistent construction in High Risk Area (Zone 1) EQ 10.1 & IEQ P3 - Garage Pollutant Protection - no HVAC in grg.	points and cost Optional points and cost Optional points with cost 2009; Code requirement 2012. Mandatory 902.1.1- Exhaust ventilation; Optional points with cost for Estar fans. 701.4.2.3 Mandatory 902.2.3 Mo cost points assigned - base assumption 902.3 Mandatory 901.3 Air Seal Mandatory; Equipment in Cond. Space optional points with cost	Prerequisite Prerequisite Prerequisite Prerequisite ACCA Manuals J & D Prerequisite	Prerequisite Prerequisite Prerequisite Not Required Prerequisite	meets 7ACH50 requirement	compliance.
Venting - Power or direct vent equipment EQ 2 & EQ P2 - CO monitor on each floor EQ-4.1 & IEQ P1 - Basic Outdoor Ventilation - exhaust EQ-5.1 & EQ P1 - Basic Local Exhaust -Energy Star labeled bath/kitchen fans EQ-6.1 Distribution of Space Heating & Cooling EQ-7.1 & IEQ P5 - Merv 8 Filters EQ-9.1 & IEQ P5 - Merv 8 Filters EQ-9.1 & IEQ P3 - Garage Pollutant Protection - no HVAC in grg.	points and cost Optional points and cost Optional points with cost 2009; Code requirement 2012. Mandatory 902.1.1- Exhaust ventilation; Optional points with cost for Estar fans. 701.4.2.3 Mandatory 902.2.3 No cost points assigned - base assumption 902.3 Mandatory 901.3 Air Seal Mandatory; Equipment in Cond. Space optional points with cost Mandatory, however	Prerequisite Prerequisite Prerequisite Prerequisite ACCA Manuals J & D Prerequisite Prerequisite Prerequisite Prerequisite	Prerequisite Prerequisite Prerequisite Not Required Prerequisite Prerequisite Prerequisite Prerequisite	meets 7ACH50 requirement	compliance.
Venting - Power or direct vent equipment EQ 2 & EQ P2 - CO monitor on each floor EQ-4.1 & IEQ P1 - Basic Outdoor Ventilation - exhaust EQ-5.1 & EQ P1 - Basic Local Exhaust -Energy Star labeled bath/kitchen fans EQ-6.1 Distribution of Space Heating & Cooling EQ-7.1 & IEQ P5 - Merv 8 Filters EQ-9.1 & IEQ P5 - Merv 8 Filters EQ-9.1 & IEQ P4 Radon-resistent construction in High Risk Area (Zone 1) EQ 10.1 & IEQ P3 - Garage Pollutant Protection - no HVAC in grg.	points and cost Optional points and cost Optional points with cost 2009; Code requirement 2012. Mandatory 902.1.1- Exhaust ventilation; Optional points with cost for Estar fans. 701.4.2.3 Mandatory 902.2.3 No cost points assigned - base assumption 902.3 Mandatory 901.3 Air Seal Mandatory; Equipment in Cond. Space optional points with cost Mandatory, however base house assumes	Prerequisite Prerequisite Prerequisite Prerequisite ACCA Manuals J & D Prerequisite Prerequisite Prerequisite Prerequisite Prerequisite Prerequisite	Prerequisite Prerequisite Prerequisite Not Required Prerequisite Prerequisite Prerequisite Prerequisite Prerequisite	meets 7ACH50 requirement	compliance.
Venting - Power or direct vent equipment EQ 2 & EQ P2 - CO monitor on each floor EQ-4.1 & IEQ P1 - Basic Outdoor Ventilation - exhaust EQ-5.1 & EQ P1 - Basic Local Exhaust -Energy Star labeled bath/kitchen fans EQ-6.1 Distribution of Space Heating & Cooling EQ-7.1 & IEQ P5 - Merv & Filters EQ-9.1 & IEQ P5 - Merv & Filters EQ-9.1 & IEQ P4 Radon-resistent construction in High Risk Area (Zone 1) EQ 10.1 & IEQ P3 - Garage Pollutant Protection - no HVAC in grg.	points and cost Optional points and cost Optional points with cost 2009; Code requirement 2012. Mandatory 902.1.1- Exhaust ventilation; Optional points with cost for Estar fans. 701.4.2.3 Mandatory 902.2.3 No cost points assigned - base assumption 902.3 Mandatory 901.3 Air Seal Mandatory; Equipment in Cond. Space optional points with cost Mandatory, however	Prerequisite Prerequisite Prerequisite Prerequisite Prerequisite ACCA Manuals J & D Prerequisite Prerequisite Prerequisite Prerequisite Prerequisite EQ- 2 plus gasketed doors	Prerequisite Prerequisite Prerequisite Not Required Prerequisite Prerequisite Prerequisite Prerequisite Prerequisite Prerequisite EQ P2 plus gasketed doors	meets 7ACH50 requirement	compliance.
Venting - Power or direct vent equipment EQ 2 & EQ P2 - CO monitor on each floor EQ-4.1 & IEQ P1 - Basic Outdoor Ventilation - exhaust EQ-5.1 & EQ P1 - Basic Local Exhaust -Energy Star labeled bath/kitchen fans EQ-6.1 Distribution of Space Heating & Cooling EQ-7.1 & IEQ P5 - Merv 8 Filters EQ-9.1 & IEQ P5 - Merv 8 Filters EQ-9.1 & IEQ P4 Radon-resistent construction in High Risk Area (Zone 1) EQ 10.1 & IEQ P3 - Garage Pollutant Protection - no HVAC in grg. 901.1.4 Gas fired fireplaces/wood stoves vented outside 901.4 Sheathing is DOC PS1 or 2	points and cost Optional points and cost Optional points with cost 2009; Code requirement 2012. Mandatory 902.1.1- Exhaust ventilation; Optional points with cost for Estar fans. 701.4.2.3 Mandatory 902.2.3 Mo cost points assigned - base assumption 902.3 Mandatory 901.3 Air Seal Mandatory; Equipment in Cond. Space optional points with cost Mandatory, however base house assumes no f/p or wood stove	Prerequisite Prerequisite Prerequisite Prerequisite Prerequisite ACCA Manuals J & D Prerequisite Prerequisite Prerequisite Prerequisite EQ- 2 plus gasketed doors Optional points and	Prerequisite Prerequisite Prerequisite Not Required Prerequisite Prerequisite Prerequisite Prerequisite EQ P2 plus gasketed doors Optional points and	meets 7ACH50 requirement	compliance.
Venting - Power or direct vent equipment EQ 2 & EQ P2 - CO monitor on each floor EQ-4.1 & IEQ P1 - Basic Outdoor Ventilation - exhaust EQ-5.1 & EQ P1 - Basic Local Exhaust -Energy Star labeled bath/kitchen fans EQ-6.1 Distribution of Space Heating & Cooling EQ-7.1 & IEQ P5 - Merv 8 Filters EQ-9.1 & IEQ P5 - Merv 8 Filters EQ-9.1 & IEQ P5 - Merv 8 Filters EQ-9.1 & IEQ P5 - Merv 8 Filters EQ-10.1 & IEQ P3 - Garage Pollutant Protection - no HVAC in grg. 901.1.4 Gas fired fireplaces/wood stoves vented outside 901.4 Sheathing is DOC PS1 or 2 and Exposure 1	points and cost Optional points and cost Optional points with cost 2009; Code requirement 2012. Mandatory 902.1.1- Exhaust ventilation; Optional points with cost for Estar fans. 701.4.2.3 Mandatory 902.2.3 No cost points assigned - base assumption 902.3 Mandatory 901.3 Air Seal Mandatory; Equipment in Cond. Space optional points with cost Mandatory, however base house assumes	Prerequisite Prerequisite Prerequisite Prerequisite Prerequisite ACCA Manuals J & D Prerequisite Prerequisite Prerequisite Prerequisite Prerequisite EQ- 2 plus gasketed doors	Prerequisite Prerequisite Prerequisite Not Required Prerequisite Prerequisite Prerequisite Prerequisite Prerequisite Prerequisite EQ P2 plus gasketed doors	meets 7ACH50 requirement	compliance.
Venting - Power or direct vent equipment EQ 2 & EQ P2 - CO monitor on each floor EQ-4.1 & IEQ P1 - Basic Outdoor Ventilation - exhaust EQ-5.1 & EQ P1 - Basic Local Exhaust - Energy Star labeled bath/kitchen fans EQ-6.1 Distribution of Space Heating & Cooling EQ-7.1 & IEQ P5 - Merv 8 Filters EQ-9.1 & IEQ P5 - Merv 8 Filters EQ-9.1 & IEQ P4 Radon-resistent construction in High Risk Area (Zone 1) EQ 10.1 & IEQ P3 - Garage Pollutant Protection - no HVAC in grg. 901.1.4 Gas fired fireplaces/wood stoves vented outside 901.4 Sheathing is DOC PS1 or 2 and Exposure 1 A&E 1.1 Operations & training	points and cost Optional points and cost Optional points with cost 2009; Code requirement 2012. Mandatory 902.1.1- Exhaust ventilation; Optional points with cost for Estar fans. 701.4.2.3 Mandatory 902.2.3 Mo cost points assigned - base assumption 902.3 Mandatory 901.3 Air Seal Mandatory; Equipment in Cond. Space optional points with cost Mandatory, however base house assumes no f/p or wood stove	Prerequisite Prerequisite Prerequisite Prerequisite ACCA Manuals J & D Prerequisite Prerequisite Prerequisite Prerequisite Prerequisite EQ- 2 plus gasketed doors Optional points and cost	Prerequisite Prerequisite Prerequisite Not Required Prerequisite Prerequisite Prerequisite Prerequisite EQ P2 plus gasketed doors Optional points and	meets 7ACH50 requirement	compliance.
Venting - Power or direct vent equipment EQ 2 & EQ P2 - C0 monitor on each floor EQ-4.1 & IEQ P1 - Basic Outdoor Ventilation - exhaust EQ-5.1 & EQ P1 - Basic Local Exhaust -Energy Star labeled bath/kitchen fans EQ-6.1 Distribution of Space Heating & Cooling EQ-7.1 & IEQ P5 - Merv 8 Filters EQ-9.1 & IEQ P5 - Merv 8 Filters EQ-9.1 & IEQ P5 - Merv 8 Filters EQ-9.1 & IEQ P3 - Garage Pollutant Protection - no HVAC in grg. 901.1.4 Gas fired fireplaces/wood stoves vented outside 901.4 Sheathing is DOC PS1 or 2 and Exposure 1 A&E 1.1 Operations & training manual & 1 hr. walkthru	points and cost Optional points and cost Optional points with cost 2009; Code requirement 2012. Mandatory 902.1.1- Exhaust ventilation; Optional points with cost for Estar fans. 701.4.2.3 Mandatory 902.2.3 Mo cost points assigned - base assumption 902.3 Mandatory 901.3 Air Seal Mandatory; Equipment in Cond. Space optional points with cost Mandatory, however base house assumes no f/p or wood stove	Prerequisite Prerequisite Prerequisite Prerequisite Prerequisite ACCA Manuals J & D Prerequisite Prerequisite Prerequisite Prerequisite EQ- 2 plus gasketed doors Optional points and	Prerequisite Prerequisite Prerequisite Not Required Prerequisite Prerequisite Prerequisite Prerequisite EQ P2 plus gasketed doors Optional points and	meets 7ACH50 requirement	compliance.
Venting - Power or direct vent equipment EQ 2 & EQ P2 - CO monitor on each floor EQ-4.1 & IEQ P1 - Basic Outdoor Ventilation - exhaust EQ-5.1 & EQ P1 - Basic Local Exhaust - Energy Star labeled bath/kitchen fans EQ-6.1 Distribution of Space Heating & Cooling EQ-7.1 & IEQ P5 - Merv 8 Filters EQ-9.1 & IEQ P5 - Merv 8 Filters EQ-9.1 & IEQ P4 Radon-resistent construction in High Risk Area (Zone 1) EQ 10.1 & IEQ P3 - Garage Pollutant Protection - no HVAC in grg. 901.1.4 Gas fired fireplaces/wood stoves vented outside 901.4 Sheathing is DOC PS1 or 2 and Exposure 1 A&E 1.1 Operations & training	points and cost Optional points and cost Optional points with cost 2009; Code requirement 2012. Mandatory 902.1.1- Exhaust ventilation; Optional points with cost for Estar fans. 701.4.2.3 Mandatory 902.2.3 Mo cost points assigned - base assumption 902.3 Mandatory 901.3 Air Seal Mandatory; Equipment in Cond. Space optional points with cost Mandatory, however base house assumes no f/p or wood stove	Prerequisite Prerequisite Prerequisite Prerequisite ACCA Manuals J & D Prerequisite Prerequisite Prerequisite Prerequisite Prerequisite EQ- 2 plus gasketed doors Optional points and cost	Prerequisite Prerequisite Prerequisite Not Required Prerequisite Prerequisite Prerequisite Prerequisite EQ P2 plus gasketed doors Optional points and	meets 7ACH50 requirement	compliance.

### APPENDIX H: References

#### Programs:

EnergyStar Version 3 Guidelines, www.energystar.gov/index.cfm?c=bldrs\_lenders\_raters.nh\_v3\_guidelines

LEED-H 2008, www.usgbc.org/leed/homes

LEED v4 HD&C, www.usgbc.org/resources/leed-v4-homes-and-midrise-ballot-version

LEED v4 HD&C checklist, www.usgbc.org/resources/leed-v4-homes-design-and-construction-checklist

Mortgage Industry National Home Energy Rating Standards, Residential Energy Services Network (Resnet®), www.resnet.us/professional/standards/mortgage/RESNET\_Mortgage\_Industry\_National\_HERS\_Standards.pdf

National Green Building Standard<sup>™</sup>, ICC 700-2012, www.homeinnovation.com/services/certification/green\_homes

#### Other Resources:

U.S. Department of Energy *Building America Solutions Center*, <u>basc.pnnl.gov/</u>

